$B^0 - \overline{B}^0$ mixing in quenched lattice QCD

S. Aoki,¹ M. Fukugita,² S. Hashimoto,³ K-I. Ishikawa,^{1,4} N. Ishizuka,^{1,4} Y. Iwasaki,¹ K. Kanaya,¹ T. Kaneko,³ Y. Kuramashi,³ M. Okawa,⁵ T. Onogi,⁶ N. Tsutsui,³ A. Ukawa,^{1,4} N. Yamada,³ and T. Yoshié^{1,4}

(JLQCD Collaboration)

¹Institute of Physics, University of Tsukuba, Tsukuba, 305-8571, Japan ²Institute for Cosmic Ray Research, University of Tokyo, Kashiwa, 277-8582, Japan ³High Energy Accelerator Research Organization (KEK), Tsukuba, 305-0801, Japan ⁴Center for Computational Physics, University of Tsukuba, Tsukuba, 305-8577, Japan ⁵Department of Physics, Hiroshima University, Higashi-Hiroshima, 739-8526, Japan ⁶Yukawa Institute for Theoretical Physics, Kyoto University, Kyoto, 606-8502, Japan

(Received 22 August 2002; published 28 January 2003)

We present our results of lattice calculations of *B* parameters, which parametrize $\Delta B = 2$ transition amplitudes together with the leptonic decay constant. Calculations are made in the quenched approximation at $\beta = 5.7$, 5.9, 6.0 and 6.1, using NRQCD action for heavy quarks and the O(a)-improved Wilson action for light quarks. The operators are perturbatively renormalized including the correction of $O(\alpha_s/(aM)^m)$ ($m \ge 0$). We examine the scaling behavior of *B* parameters, and discuss the systematic uncertainties based on the results with several different truncations of higher order terms in 1/M and α_s expansions. We find $B_{B_d}(m_b) = 0.84(3)(5)$, $B_{B_s}/B_{B_d} = 1.020(21)(^{+15}_{-16})(^{+5}_{-0})$ and $B_{S_s}(m_b) = 0.85(1)(5)(^{+1}_{-0})$ in the quenched approximation. The errors represent statistical and systematic errors as well as the uncertainty in the determination of strange quark mass.

DOI: 10.1103/PhysRevD.67.014506

PACS number(s): 12.38.Gc, 12.39.Hg, 13.20.He, 14.40.Nd

I. INTRODUCTION

The determination of the Cabibbo-Kobayashi-Maskawa (CKM) matrix element $|V_{td}|$ plays a crucial role in testing the unitarity relation of the CKM matrix, since the position of the vertex of the unitarity triangle would be essentially identified together with the angle ϕ_1 of the unitarity triangle. Now that the angle ϕ_1 has already been measured experimentally by the asymmetric *B* factories [1,2] and its precision is expected to be improved substantially in the near future, the accuracy of $|V_{td}|$ really determines the accuracy of the standard model predictions. Then, other measurements of the CKM matrix elements, such as the determination of $|V_{ub}|$ through a measurement of $b \rightarrow ul\nu$, may be used for a test of the CKM mechanism of the quark flavor mixing and *CP* violation in the standard model.

The CKM matrix element $|V_{td}|$ may be determined using the mass difference ΔM_d in the neutral *B* meson mixing, as it emerges through a loop diagram mediated by top quark and *W* boson, which is proportional to $|V_{td}V_{tb}^*|^2$. The precision in the current world average ($\Delta M_d = 0.489$ $\pm 0.008 \text{ ps}^{-1}$ [3]) is already as good as 1.6%. The constraint on $|V_{td}|$ is, however, limited by the theoretical uncertainty in the calculation of the hadronic matrix element $\langle \overline{B}^0 | \mathcal{O}_{L_d} | B^0 \rangle$ of the $\Delta B = 2$ four-quark operator \mathcal{O}_{L_d} $= \overline{b} \gamma_{\mu} (1 - \gamma_5) d\overline{b} \gamma_{\mu} (1 - \gamma_5) d$. It is usually parametrized as $\frac{8}{3} f_B^2 B_B M_B^2$ using the *B* meson leptonic decay constant f_B and the *B* parameter B_B . In the vacuum saturation approximation, which is valid when both *b* and (anti-)*d* quarks are nonrelativistic, B_B is normalized to unity.

The best available theoretical method to calculate f_B and

 B_B is the numerical simulation of QCD on the lattice, whose current status is reviewed in [4–6]. For the decay constant f_B , several groups investigated the systematic errors in the lattice calculation, performing the simulations on several different lattices. It is found that the error associated with the large *b* quark mass is controlled reasonably well if one uses an effective theory for heavy quarks such as nonrelativistic QCD (NRQCD) [7,8] or the Fermilab formalism [9], and the results are insensitive to the lattice spacing [10–14].

For the *B* parameter B_B , on the other hand, most lattice calculations relying on the effective theory for heavy quarks are limited to the static approximation, in which the $1/m_b$ correction is neglected [15–17], and the study of the systematic uncertainty depending on the lattice spacing has not been made. Recently some of us used the NRQCD action, for the first time, to calculate B_B [18], and the $1/m_b$ correction was studied at a fixed lattice spacing [19]. They also calculated another *B* parameter B_S [19,20] to parametrize the matrix element of the operator $\mathcal{O}_{S_s} = \overline{b}(1-\gamma_5)s \ \overline{b}(1-\gamma_5)s$, which appears in the heavy quark expansion of the width difference of B_s [21–23].

In this paper we extend the previous studies [18,20,19] to investigate the systematic errors in the calculation of the *B* meson *B* parameters. Using the same NRQCD action as in [18–20] we calculate the *B* parameters at four lattice spacings to estimate the size of systematic errors depending on the lattice spacing. In order to minimize other sources of systematic errors, we use the O(a)-improved Wilson quark action [24] for light quarks with the improvement coefficient c_{SW} calculated at the one-loop level [25–27] and nonperturbatively [28].

Since NRQCD is an effective theory valid for heavy

quarks and the action is constructed by an expansion in inverse heavy quark mass, there is a potential source of systematic error due to the truncation of $1/m_b$ expansion. Furthermore, in order to match the effective theory to the full theory one has to use perturbation theory, and errors from higher order corrections should also be taken into account. We introduce a method to estimate these systematic errors by treating the neglected higher order terms in different ways. It turned out that the error estimated in this way is quite consistent with a naive order counting assuming typical sizes for the expansion parameters.

Because of the systematic errors discussed above, it is not straightforward to obtain an accuracy better than 10–15 % for $f_B \sqrt{B_B}$ which is relevant for the determination of $|V_{td}|$. Alternatively, one could use the ratio $\Delta M_s / \Delta M_d$, once the mass difference in the $B_s - \bar{B}_s$ mixing is measured. (The current experimental bound is $\Delta M_s > 13.1 \text{ ps}^{-1}$ at 95% C.L. [29].) It is proportional to $\xi^2 |V_{ts}/V_{td}|^2$, where ξ is a ratio to describe SU(3) flavor breaking of the hadronic matrix elements given by

$$\xi = \frac{f_{B_s} \sqrt{B_{B_s}}}{f_B \sqrt{B_B}}.$$
(1.1)

Since the bulk of the systematic errors in the calculations of f_B and B_B cancels in this ratio, one may achieve much better accuracy, as stressed in [30]. The largest remaining uncertainty comes from the chiral extrapolation of lattice data, which is also discussed in this paper.

The *B* meson *B* parameters have also been calculated using the conventional relativistic actions for heavy quarks [31,32]. Since the lattice spacing in the present simulations is not small enough compared to the Compton wave length of the *b* quark, one has to extrapolate the results obtained around the charm quark mass to the bottom quark mass, which is a significant source of systematic uncertainty. In fact, the extrapolation with the linear form in 1/M does not seem to agree with explicit calculations in the static limit [33–35]. Therefore one may use the static result to constrain the heavy quark extrapolation in the infinite mass limit [36]. We present a comparison of our result with these previous calculations.

This paper is organized as follows. In the next section, we summarize some phenomenological formulas for the mass and width difference in the $B^0-\overline{B}^0$ mixing. The lattice action and operators we employ in this work are defined in Sec. III, where the method to extract the continuum *B* parameters from lattice matrix elements is also described. Simulation details and results are given in Secs. IV and V, respectively. In Sec. VI we present our results for the *B* parameters and their systematic uncertainties are discussed. Using these results we also predict the mass and width difference of B_s meson system. Calculation of the SU(3) breaking ratio ξ is briefly discussed in Sec. VII, and our conclusions are given in Sec. VIII.

Preliminary reports of this work have already been presented in [37–40].

II. PHENOMENOLOGICAL FORMULAS

In this section we summarize the phenomenological formulas which involve the *B* meson *B* parameters. We also present some notations which will be used throughout the paper.

A. Mass difference

In the standard model the mass difference in the neutral $B_q^0 - \overline{B}_q^0$ mesons (q denotes d or s) is given by

$$\Delta M_{q} = |V_{tb}^{*}V_{tq}|^{2} \frac{G_{F}^{2}m_{W}^{2}}{16\pi^{2}M_{B_{q}}} S_{0}(x_{t}) \eta_{2B}[\alpha_{s}(\mu_{b})]^{-\gamma_{0}/2\beta_{0}} \times \left[1 + \frac{\alpha_{s}(\mu_{b})}{4\pi}J_{5}\right] \langle \bar{B}_{q}^{0}|\mathcal{O}_{L_{q}}(\mu_{b})|B_{q}^{0}\rangle.$$
(2.1)

 $S_0(x_t)(x_t = m_t^2/m_W^2)$ is the Inami-Lim function [41] and η_{2B} is the short distance QCD correction [42], whose full expression is found in [43].

The four-quark operator $\mathcal{O}_{L_a}(\mu_b)$ is defined as

$$\mathcal{O}_{L_q}(\mu_b) = \overline{b} \, \gamma_\mu (1 - \gamma_5) q \, \overline{b} \, \gamma_\mu (1 - \gamma_5) q, \qquad (2.2)$$

which depends on the renormalization scale μ_b if it is defined in the continuum renormalization schemes, such as the naive dimensional regularization (NDR) with the modified minimal subtraction ($\overline{\text{MS}}$) scheme. The scale dependence cancels with the prefactor $[\alpha_s(\mu_b)]^{-\gamma_0/2\beta_0}[1 + (\alpha_s(\mu_b)/4\pi)J_5]$ such that the physical mass difference is scale independent. In the NDR-MS scheme the anomalous dimensions are written as

$$J_{n_f} = \frac{\gamma_0 \beta_1}{2\beta_0^2} - \frac{\gamma_1}{2\beta_0},$$
 (2.3)

and

$$\beta_0 = 11 - \frac{2}{3}n_f, \quad \beta_1 = 102 - \frac{38}{3}n_f,$$

$$\gamma_0 = 4, \quad \gamma_1 = -7 + \frac{4}{9}n_f.$$
(2.4)

The renormalization scale μ_b is usually taken at the *b* quark mass m_b .

The *B* parameter B_{B_a} is defined through

$$\langle \bar{B}_{q}^{0} | \mathcal{O}_{L_{q}}(\mu_{b}) | B_{q}^{0} \rangle = \frac{8}{3} B_{B_{q}}(\mu_{b}) f_{B_{q}}^{2} M_{B_{q}}^{2},$$
 (2.5)

and the scale-independent $\hat{B}_{B_{a}}$ is given by

$$\hat{B}_{B_q} = \left[\alpha_s(\mu_b)\right]^{-\gamma_0/2\beta_0} \left[1 + \frac{\alpha_s(\mu_b)}{4\pi} J_5\right] B_{B_q}(\mu_b). \quad (2.6)$$

The number of flavors n_f is 5. To evaluate this expression we use the strong coupling constant $\alpha_s(\mu_b)$ defined in the MS scheme with $\Lambda_{\overline{MS}}^{(5)}=225$ MeV, which corresponds to $\alpha_s^{(5)}(4.8 \text{ GeV})=0.216$.

The bulk of the theoretical uncertainties cancels in the ratio

$$\frac{\Delta M_s}{\Delta M_d} = \left| \frac{V_{ts}}{V_{td}} \right|^2 \frac{M_{B_s}}{M_{B_d}} \xi^2, \qquad (2.7)$$

where ξ describes the SU(3) flavor breaking of the matrix element $\langle \bar{B}_q^0 | \mathcal{O}_{L_q}(\mu_b) | B_q^0 \rangle$ as defined in Eq. (1.1). If one assumes the unitarity relation among the CKM matrix elements $|V_{ts}| \simeq |V_{cb}|$, Eq. (2.7) may be used to determine $|V_{td}|$.

B. Width difference

Using the heavy quark expansion, the width difference in the neutral $B_s^0 - \overline{B}_s^0$ mixing is calculated as [21,22]

$$\Delta\Gamma_{B_s} = -2\frac{1}{2M_{B_s}} \langle \bar{B}_q | \operatorname{Im} i \int d^4 x T \mathcal{H}_{\text{eff}}(x) \mathcal{H}_{\text{eff}}(0) | B_q \rangle,$$
(2.8)

where \mathcal{H}_{eff} is the $\Delta B = 1$ weak transition Hamiltonian. The main contribution comes from the transition $b\bar{s} \rightarrow c\bar{c}$ followed by $c\bar{c} \rightarrow \bar{b}s$, and other contributions mediated by penguin operators are also considered.

The operator product expansion (OPE) may be used to approximate the transition operator $i\int d^4x T \mathcal{H}_{\text{eff}}(x) \mathcal{H}_{\text{eff}}(0)$, which gives an $1/m_b$ expansion. At the leading order in $1/m_b$ the $\Delta B = 2$ four-quark operator \mathcal{O}_{L_s} defined in Eq. (2.2) and another operator

$$\mathcal{O}_{S_s} = \overline{b}(1-\gamma_5)s\ \overline{b}(1-\gamma_5)s, \qquad (2.9)$$

appear. Then, the following formula

$$\left(\frac{\Delta\Gamma}{\Gamma}\right)_{B_{s}} = \frac{16\pi^{2}B(B_{s} \rightarrow Xe\nu)}{g(z)\,\widetilde{\eta}_{QCD}} \frac{f_{B_{s}}^{2}M_{B_{s}}}{m_{b}^{3}} |V_{cs}|^{2} \\ \times \left(G(z)\frac{8}{3}B_{B_{s}}(m_{b}) + G_{S}(z)\frac{5}{3}\frac{B_{S_{s}}(m_{b})}{\mathcal{R}(m_{b})^{2}} + \sqrt{1-4z}\delta_{1/m}\right)$$

$$(2.10)$$

is obtained at the next-to-leading order [22], where m_b is the pole mass of *b* quark. The width difference is normalized by the total decay width of B_s meson Γ_{B_s} , which is written in terms of the semileptonic decay branching ratio $B(B_s \rightarrow Xe\nu)$ on the right-hand side in order to remove an uncertainty in the value of $|V_{cb}|$. The phase space factor g(z)

 $=1-8z+8z^3-z^4-12z^2 \ln z$, where $z=m_c^2/m_b^2$, and the short distance QCD correction¹

$$\tilde{\eta}_{QCD} = 1 - \frac{2\alpha_s(m_b)}{3\pi} \left[\left(\pi^2 - \frac{31}{4} \right) (1 - \sqrt{z})^2 + \frac{3}{2} \right]$$
(2.11)

are known factors, and the functions G(z) and $G_S(z)$ describe the next-to-leading order QCD corrections [22] appearing in the calculation of the operator product expansion. The correction term $\delta_{1/m}$ denotes the next-to-leading order contribution in the $1/m_b$ expansion, which is estimated in [21] using the factorization approximation.

The *B* parameter B_{S_a} is defined through

$$\langle \bar{B}_{s}^{0} | \mathcal{O}_{S_{s}}(\mu_{b}) | B_{s}^{0} \rangle = -\frac{5}{3} f_{B_{s}}^{2} \frac{B_{S_{s}}(\mu_{b})}{\mathcal{R}(\mu_{b})^{2}} M_{B_{s}}^{2},$$
 (2.12)

where

$$\mathcal{R}(\mu_b) = \frac{\overline{m}_b(\mu_b) + \overline{m}_s(\mu_b)}{M_{B_a}}$$
(2.13)

is the ratio of matrix elements of heavy-light axial vector current and pseudoscalar density and $\overline{m}(\mu_b)$ represents a $\overline{\text{MS}}$ quark mass.

In the following analysis, the scale μ_b is set to the pole mass of *b* quark, $m_b = 4.8$ GeV, for which G(z) = 0.03 and $G_S(z) = 0.937$. With input parameters z = 0.085, $|V_{cs}| = 1$ $-\lambda^2/2 = 0.976$, $M_{B_s} = 5.37$ GeV, $B(B_s \rightarrow Xe\nu) = 0.107$, we obtain

$$\left(\frac{\Delta\Gamma}{\Gamma}\right)_{B_{s}} = \left(\frac{f_{B_{s}}}{230 \text{ MeV}}\right)^{2} [0.007B_{B_{s}}(m_{b}) + 0.207B_{S_{s}}(m_{b}) - 0.077].$$
(2.14)

For the central value of the decay constant, we choose a recent world average of unquenched lattice calculations $f_{B_s} = 230(30)$ MeV [4,6]. The uncertainties associated with these input parameters are discussed in Sec. VI.

III. NRQCD ACTION AND OPERATORS

In this section we describe the lattice NRQCD action and operators used in our calculations. The perturbative matching of the lattice operators to the continuum ones is summarized.

A. NRQCD action

To treat the heavy quark on a lattice with moderate lattice spacing a, the idea of the heavy quark effective theory (HQET) [45–47] is useful, as it allows us to describe the heavy quarks of mass M without introducing large systematic

¹Following the treatment in [22], the approximate form of [44] is used for $\tilde{\eta}_{OCD}$.

errors scaling as a (positive) power of aM. In HQET the Lagrangian is organized as an expansion in inverse powers of M, and the terms beyond some fixed order are truncated. Since the physical expansion parameter is $\Lambda_{\rm QCD}/M$ with $\Lambda_{\rm QCD} \approx 300-500$ MeV, one may typically achieve the accuracy of the order of a few percent for B mesons at the next-to-leading order, i.e., including terms of order 1/M.

Though NRQCD was originally introduced in the continuum [48,49] and on the lattice [7,8] to describe the quarkonium systems such as charmonium and bottomonium, for which the expansion parameter is a velocity of heavy quarks rather than $\Lambda_{\rm QCD}/M$, the formulation can also be used for the lattice study of heavy-light mesons as first demonstrated in [50]. At the next-to-leading order in $\Lambda_{\rm QCD}/M$, the Lagrangian in the continuum Euclidean space-time is written as

$$\mathcal{L}_{\text{NRQCD}}^{cont} = Q^{\dagger} \left[D_0 + \frac{\mathbf{D}^2}{2M} + g \frac{\sigma \cdot \mathbf{B}}{2M} \right] Q + \chi^{\dagger} \left[D_0 - \frac{\mathbf{D}^2}{2M} - g \frac{\sigma \cdot \mathbf{B}}{2M} \right] \chi, \quad (3.1)$$

for heavy quark field Q and heavy antiquark field χ . Both are represented by a two-component nonrelativistic spinor. The derivatives D_0 and **D** are temporal and spatial covariant derivatives respectively. The leading order term D_0 represents a heavy quark as a static color source. The leading correction terms of order $\Lambda_{\rm QCD}/M$ are the nonrelativistic kinetic term $\mathbf{D}^2/2M$ and the spin-(chromo)magnetic interaction term $\sigma \cdot \mathbf{B}/2M$, where **B** denotes the chromomagnetic field strength. In the usual HQET approach, only the leading terms are kept in the effective Lagrangian and corrections of order $\Lambda_{\rm QCD}/M$ are treated as operator insertions. Alternatively, in our lattice calculation we include the correction terms in the Lagrangian (3.1) and evaluate the matrix elements with the heavy quark propagator including the effect of order $\Lambda_{\rm QCD}/M$.

On the lattice we use a discretized version of the Lagrangian (3.1), whose explicit form is written as

$$S_{\text{NRQCD}} = \sum_{x,y} Q^{\dagger}(x) (\delta_{x,y} - K_{Q}(x,y)) Q(y)$$

+
$$\sum_{x,y} \chi^{\dagger}(x) (\delta_{x,y} - K_{\chi}(x \cdot y)) \chi(y). \quad (3.2)$$

The kernel to describe the time evolution of (anti-)heavy quarks is given by

$$K_{Q}(x,y) \equiv \left[\left(1 - \frac{aH_{0}}{2n} \right)^{n} \left(1 - \frac{a\delta H}{2} \right) \delta_{4}^{(-)} \right] \times U_{4}^{\dagger} \left(1 - \frac{a\delta H}{2} \right) \left(1 - \frac{aH_{0}}{2n} \right)^{n} (x,y), \quad (3.3)$$

$$K_{\chi}(x,y) \equiv \left[\left(1 - \frac{aH_0}{2n} \right)^n \left(1 - \frac{a\,\delta H}{2} \right) \delta_4^{(+)} \right] \times U_4 \left(1 - \frac{a\,\delta H}{2} \right) \left(1 - \frac{aH_0}{2n} \right)^n (x,y), \quad (3.4)$$

where *n* denotes a stabilization parameter introduced in order to remove the instability arising from unphysical momentum modes in the evolution equation [7,8]. The operator $\delta_4^{(\pm)}$ is defined as $\delta_4^{(\pm)}(x,y) \equiv \delta_{x_4 \pm 1,y_4} \delta_{\mathbf{x},\mathbf{y}}$, and H_0 and δH are lattice Hamiltonians defined by

$$H_0 \equiv -\frac{\mathbf{\Delta}^{(2)}}{2aM_0},\tag{3.5}$$

$$\delta H = -c_B \frac{g}{2aM_0} \boldsymbol{\sigma} \cdot \mathbf{B}, \qquad (3.6)$$

where $\mathbf{\Delta}^{(2)} \equiv \sum_{i=1}^{3} \Delta_{i}^{(2)}$ is the Laplacian defined on the lattice with $\Delta_{i}^{(2)} \equiv \Delta_{i}^{(+)} \Delta_{i}^{(-)}$, $\Delta_{i}^{(+)}$, and $\Delta_{i}^{(-)}$ being forward and backward covariant derivatives in the *i*th direction. In Eq. (3.6) the chromomagnetic field operator **B** is the usual clover-leaf type lattice field strength [8]. In these definitions, the lattice operators $\Delta^{(2)}$ and **B** are dimensionless, i.e., appropriate powers of *a* are understood. The space-time indices *x* and *y* are implicit in these expressions. The bare heavy quark mass M_0 is distinguished from the renormalized one *M*.

At the tree level, the lattice action (3.2) describes the continuum NRQCD (3.1) in the limit of vanishing lattice spacing *a*. (We may identify M_0 with *M* and take the tree level value $c_B = 1$.) The leading discretization error for the spatial derivative is of order $(a\Lambda_{\rm QCD})^2\Lambda_{\rm QCD}/M$. Since the temporal derivative is discretized asymmetrically, the leading error appears at order aD_0^2 , whose typical size is estimated as $a\Lambda_{\rm QCD}^3/M^2$ using the equation of motion. The gauge potential part is automatically improved, as it is exponentiated into the temporal link variable U_4 .

In the presence of radiative corrections, the heavy quark mass M_0 and the chromomagnetic coupling c_B have to be tuned in such a way that the continuum values are reproduced at each value of the strong coupling constant α_s . Furthermore, the radiative corrections generate many other terms which do not exist in the continuum Lagrangian (3.1), because NRQCD is not a renormalizable field theory. In general these terms appear with some factor of form $\alpha_s^k/(aM_0)^m$ with positive integers k and m ($k \ge 1$ and $m \ge 2$).² Therefore, NRQCD should be considered as an effective theory valid for small 1/(aM) up to higher order terms in 1/(aM).

Perturbation theory can be used to calculate the renormalization of the parameters. For example, the one-loop calculations of energy shift and mass renormalization were carried out for lattice NRQCD by Davies and Thacker [51] and by

²There are also the lowest dimension operators $Q^{\dagger}Q$ and $\chi^{\dagger}\chi$, but they only give the energy shift and do not contribute to the dynamics of heavy quark.

Morningstar [52], and by ourselves [18,13,19] for the above particular form of the NRQCD action.³ To improve the perturbative expansion we utilize the tadpole improvement [53], namely, all the gauge links in the action (3.2) are divided by its mean field value u_0 determined from the plaquette expectation value $u_0 \equiv (\langle \operatorname{Tr} U_P \rangle / 3)^{1/4}$, where some counterterms are introduced in perturbative calculations. The one-loop tuning of the coupling constant c_B for the spin-(chromo)magnetic interaction term (3.6) has not yet been performed, so we take the tree level value $c_B=1$ after making the tadpole improvement.

The relativistic four-component Dirac spinor field *b* is related to the two-component non-relativistic field *Q* and χ appearing in the NRQCD action (3.2) via the Foldy-Wouthuysen-Tani (FWT) transformation

$$b = \left(1 - \frac{\gamma \cdot \mathbf{\Delta}^{(\pm)}}{2aM_0}\right)h, \qquad (3.7)$$

where

$$h = \begin{pmatrix} Q \\ \chi^{\dagger} \end{pmatrix}. \tag{3.8}$$

The symbol $\Delta^{(\pm)}$ denotes a symmetric covariant differentiation operator $\Delta_i^{(\pm)} \equiv \Delta_i^{(+)} \Delta_i^{(-)}$.

B. Bilinear operators

The heavy-light axial-vector current $\mathcal{A}_{\mu} = \bar{b} \gamma_{\mu} \gamma_5 q$ and pseudoscalar density $\mathcal{P} = \bar{b} \gamma_5 q$ appear in the definition of the *B* parameters through the vacuum saturation approximation. We use the calligraphic symbols \mathcal{A}_{μ} and \mathcal{P} to denote the currents defined in the continuum full theory. Since the pseudoscalar density diverges in the continuum, it is renormalized with the MS scheme at a scale μ . On the other hand, the axial-vector current does not need renormalization, because it is partially conserved in the continuum full theory.

The corresponding lattice operators are

$$J_{\Gamma}^{(0)} = \overline{b} \Gamma q, \qquad (3.9)$$

$$J_{\Gamma}^{(1)} = \frac{-1}{2aM_0} \overline{b} (\gamma \cdot \hat{\Delta}^{(\pm)}) \Gamma q, \qquad (3.10)$$

$$J_{\Gamma}^{(2)} = \frac{-1}{2aM_0} \overline{b} \Gamma(\gamma \cdot \boldsymbol{\Delta}^{(\pm)}) q, \qquad (3.11)$$

where J_{Γ} is A_4 for $\Gamma = \gamma_4 \gamma_5$ or *P* for $\Gamma = \gamma_5$. The light quark field *q* is described by the O(a)-improved Wilson quark action [24]. We apply the tadpole improvement [53] for the light quark field using the critical hopping parameter κ_c to define the mean link variable $u_0 = 1/8\kappa_c$, so that we normal-

ize the light quark field with a factor $\sqrt{1-3\kappa/4\kappa_c}$. The heavy quark field *b* is defined in Eq. (3.7).

The one-loop matching between the continuum and lattice operators is written as

$$\mathcal{J}_{\Gamma} = \left[1 + \frac{\alpha_s}{4\pi} \rho_{\Gamma}^{(0)} \right] J_{\Gamma}^{(0)} + \frac{\alpha_s}{4\pi} \rho_{\Gamma}^{(1)} J_{\Gamma}^{(1)} + \frac{\alpha_s}{4\pi} \rho_{\Gamma}^{(2)} J_{\Gamma}^{(2)} ,$$
(3.12)

with one-loop coefficients $\rho_{\Gamma}^{(i)}$. The coefficient $\rho_{\Gamma}^{(0)}$ is written as

$$\rho_A^{(0)} = 2\ln(a^2 M^2) + \zeta_A, \qquad (3.13)$$

$$\rho_P^{(0)} = \frac{9}{2} \ln(\mu^2 / M^2) + \frac{3}{2} \ln(a^2 M^2) + \zeta_P, \qquad (3.14)$$

for $\Gamma = \gamma_4 \gamma_5$ and γ_5 , respectively. In the static limit the numerical constants are $\zeta_A = -16.55$ [54–56] and $\zeta_P = -11.21$ [54]. For the NRQCD action (3.2) with a finite heavy quark mass M_0 the numerical values for ζ_A and ζ_P are available in Table III of [19].⁴

In the static limit, while the second term of Eq. (3.12) vanishes, the third term remains finite and describes the $O(\alpha_s a \Lambda_{\rm QCD})$ improvement, and its coefficient $\rho_{\Gamma}^{(2)}$ is $\rho_A^{(2)}/2aM_0 = \rho_P^{(2)}/2aM_0 = 13.01$ [54]. Away from the static limit, these terms give contributions of the $O(\alpha_s a \Lambda_{\rm QCD})$ and $O(\alpha_s \Lambda_{\rm QCD}/M)$, and the one-loop coefficients are calculated only for the axial vector current $\Gamma = \gamma_4 \gamma_5$ for our choice of the NRQCD action [13].⁵

C. $\Delta B = 2$ operators

We assume that the continuum four-quark operators $\mathcal{O}_L(\mu)$ and $\mathcal{O}_S(\mu)$ are renormalized in the $\overline{\text{MS}}$ scheme with totally anticommuting γ_5 . In the renormalization of $\mathcal{O}_S(\mu)$, the subtraction of evanescent operators is made with the definition given by Eqs. (13)–(15) of [22].

For matching of these four-quark operators, the following lattice operators are involved at the lowest dimension:

$$O_L = \overline{b} \gamma_\mu (1 - \gamma_5) q \overline{b} \gamma_\mu (1 - \gamma_5) q, \qquad (3.15)$$

$$O_R = \overline{b} \gamma_\mu (1 + \gamma_5) q \overline{b} \gamma_\mu (1 + \gamma_5) q, \qquad (3.16)$$

$$O_S = \overline{b}(1 - \gamma_5) q \overline{b}(1 - \gamma_5) q, \qquad (3.17)$$

$$O_{N} = 2\bar{b}\gamma_{\mu}(1-\gamma_{5})q\bar{b}\gamma_{\mu}(1+\gamma_{5})q + 4\bar{b}(1-\gamma_{5})q\bar{b}(1+\gamma_{5})q, \qquad (3.18)$$

³We note that the evolution kernels (3.3) and (3.4) are slightly different from the definition used, for example, in [52], where the $(1-aH_0/2n)^n$ terms appear inside of the $(1-a\delta H/2)$ terms.

⁴The same quantity was previously calculated in [57,58], but for a slightly different NRQCD action.

⁵Note that a different notation is used in [13]. Similar calculation was previously made by Morningstar and Shigemitsu [59].

$$O_M = 2b \gamma_\mu (1 - \gamma_5) q b \gamma_\mu (1 + \gamma_5) q$$

-4 $\overline{b} (1 - \gamma_5) q \overline{b} (1 + \gamma_5) q,$ (3.19)

$$O_{P} = 2\bar{b}\gamma_{\mu}(1-\gamma_{5})q\bar{b}\gamma_{\mu}(1+\gamma_{5})q + 12\bar{b}(1-\gamma_{5})q\bar{b}(1+\gamma_{5})q, \qquad (3.20)$$

$$O_T = 5\bar{b}\gamma_{\mu}(1-\gamma_5)q\bar{b}\gamma_{\mu}(1+\gamma_5)q -34\bar{b}(1-\gamma_5)q \ \bar{b}(1+\gamma_5)q.$$
(3.21)

As in the bilinear operator case, one has to introduce higher dimensional operators to remove O(a) errors at the one-loop level. For the four-quark operators, however, the necessary one-loop calculations to remove the $O(\alpha_s a \Lambda_{\rm QCD})$ error are made only in the static limit [54,20]. The higher dimensional operators appearing in that limit are

$$O_{LD} = \overline{b} \gamma_{\mu} (1 - \gamma_5) q \overline{b} \gamma_{\mu} (1 - \gamma_5) (a \gamma \cdot \boldsymbol{\Delta}^{(\pm)}) q, \quad (3.22)$$

$$O_{ND} = 2\overline{b} \gamma_{\mu} (1 - \gamma_5) q \overline{b} \gamma_{\mu} (1 + \gamma_5) (a \gamma \cdot \boldsymbol{\Delta}^{(\pm)}) q + 4\overline{b} (1 - \gamma_5) q \overline{b} (1 + \gamma_5) (a \gamma \cdot \boldsymbol{\Delta}^{(\pm)}) q, \qquad (3.23)$$

$$O_{SD} = \overline{b}(1 - \gamma_5)q\overline{b}(1 - \gamma_5)(a\gamma \cdot \mathbf{\Delta}^{(\pm)})q, \qquad (3.24)$$

$$O_{PD} = 2\bar{b}\gamma_{\mu}(1-\gamma_{5})q\bar{b}\gamma_{\mu}(1+\gamma_{5})(a\gamma\cdot\boldsymbol{\Delta}^{(\pm)})q$$
$$+12\bar{b}(1-\gamma_{5})q\bar{b}(1+\gamma_{5})(a\gamma\cdot\boldsymbol{\Delta}^{(\pm)})q. \quad (3.25)$$

The one-loop matching is written as follows:

$$\mathcal{O}_{L}(\mu) = O_{L} + \frac{\alpha_{s}}{4\pi} \rho_{L,L} O_{L} + \frac{\alpha_{s}}{4\pi} \zeta_{L,S} O_{S} + \frac{\alpha_{s}}{4\pi} \zeta_{L,R} O_{R}$$
$$+ \frac{\alpha_{s}}{4\pi} \zeta_{L,N} O_{N} + \frac{\alpha_{s}}{4\pi} \zeta_{L,M} O_{M} + \frac{\alpha_{s}}{4\pi} \zeta_{L,LD} O_{LD}$$
$$+ \frac{\alpha_{s}}{4\pi} \zeta_{L,ND} O_{ND}, \qquad (3.26)$$

$$\mathcal{O}_{S}(\mu) = O_{S} + \frac{\alpha_{s}}{4\pi} \rho_{S,S} O_{S} + \frac{\alpha_{s}}{4\pi} \rho_{S,L} O_{L} + \frac{\alpha_{s}}{4\pi} \zeta_{S,R} O_{R}$$
$$+ \frac{\alpha_{s}}{4\pi} \zeta_{S,P} O_{P} + \frac{\alpha_{s}}{4\pi} \zeta_{S,T} O_{T} + \frac{\alpha_{s}}{4\pi} \zeta_{S,SD} O_{SD}$$
$$+ \frac{\alpha_{s}}{4\pi} \zeta_{S,LD} O_{LD} + \frac{\alpha_{s}}{4\pi} \zeta_{S,PD} O_{PD}, \qquad (3.27)$$

where the coefficients $\rho_{L,L}$, $\rho_{S,S}$, and $\rho_{S,L}$ contain the physical scale μ and m_b as follows:

$$\rho_{L,L} = -2 \ln\left(\frac{\mu^2}{M^2}\right) + 4 \ln(a^2 M^2) + \zeta_{L,L}, \qquad (3.28)$$

$$\rho_{S,S} = \frac{16}{3} \ln \left(\frac{\mu^2}{M^2} \right) + \frac{4}{3} \ln(a^2 M^2) + \zeta_{S,S}, \qquad (3.29)$$

$$\rho_{S,L} = \frac{1}{3} \ln \left(\frac{\mu^2}{M^2} \right) - \frac{2}{3} \ln(a^2 M^2) + \zeta_{S,L} \,. \tag{3.30}$$

The numerical results for the one-loop coefficients $\zeta_{L,X}$ (X = L, S, R, N, and M) and $\zeta_{S,X}$ (X = S, L, R, P, and T) are given in Tables VI and VIII of [19]. In the static limit, $\zeta_{L,M}$ and $\zeta_{S,T}$ vanish, and others agree with the previous calculations [17,54,56,60,61].⁶

The last lines in Eqs. (3.26) and (3.27) are added to remove the error of $O(\alpha_s a \Lambda_{\rm QCD})$, but their coefficients are known only in the static limit. Their values are $\zeta_{L,LD} =$ -17.20, $\zeta_{L,ND} = -9.20$, $\zeta_{S,SD} = -6.88$, $\zeta_{S,LD} = 2.58$, and $\zeta_{S,PD} = 1.15$ [54,20].

D. Truncation of expansions

As in the matching of the NRQCD action discussed in Sec. III A, we have to truncate the 1/M and the perturbative expansions in the matching of the bilinear and four-quark operators. The 1/M expansion is truncated at O(1/M), which is consistent with our choice of the NRQCD action (3.1), and the perturbative corrections of order α_s^2 and higher are neglected.

In addition, there are mixed corrections of $O(\alpha_s \Lambda_{\rm QCD}/M)$. In the matching of the bilinear operators the matching coefficients for the mixed corrections are available and such corrections were actually included in [13] by combining with higher dimensional operators as shown in Eq. (3.12). For the four-quark operators, however, the mixing with higher dimensional operators at the one-loop level has not been calculated yet.⁷ Thus, in this paper, the mixed corrections are not considered in both of the bilinear and four-quark operators. This means that, for the bilinear operators, only the first term of Eq. (3.12) is taken, thus the matching becomes multiplicative in this approximation.

At this level of accuracy, it is arbitrary to apply the FWT transformation to a heavy quark field, if the heavy quark field forms an operator appearing in the one-loop corrections. Namely, in Eqs. (3.26) and (3.27), we may replace all the four-quark operators O_X except for that in the first term by O'_X , where

$$O_{L}' = \bar{h} \gamma_{\mu} (1 - \gamma_{5}) q \bar{h} \gamma_{\mu} (1 - \gamma_{5}) q, \qquad (3.31)$$

⁶A numerical error in [56] was later corrected in [17,54,61]. ⁷Except for the static limit, where the mixing terms describe the correction of order $\alpha_s a$ rather than α_s/M .

and so on, and the heavy quark field *h* is not rotated by the FWT transformation (3.7). Therefore O'_X differ from O_X at $O(\Lambda_{\rm QCD}/M)$. In the naive order counting analysis both choices are equivalent up to unknown corrections of $O(\alpha_s \Lambda_{\rm QCD}/M)$.

In the calculation of B parameters through the ratios

$$B_{B}(\mu_{b}) = \frac{\langle \bar{B} | \mathcal{O}_{L}(\mu_{b}) | B \rangle}{\frac{8}{3} \langle \bar{B} | \mathcal{A}_{\mu} | 0 \rangle \langle 0 | \mathcal{A}_{\mu} | B \rangle}, \qquad (3.32)$$

$$B_{S}(\mu_{b}) = \frac{\langle B|\mathcal{O}_{S}(\mu_{b})|B\rangle}{\frac{5}{3}\langle \bar{B}|\mathcal{P}(\mu_{b})|0\rangle\langle 0|\mathcal{P}(\mu_{b})|B\rangle},$$
(3.33)

the perturbative and 1/M expansions may be truncated in several different ways. A natural choice to match the ratios (3.32) and (3.33) is to write the numerator and denominator as they stand:

$$B_{B}^{(I)}(\mu_{b}) = \frac{\left[1 + \frac{\alpha_{s}}{4\pi}\rho_{L,L}\right]B_{B,L}^{lat} + \sum_{X=S,R,N,M}\frac{\alpha_{s}}{4\pi}\zeta_{L,X}B_{B,X}^{lat}}{\left[1 + \frac{\alpha_{s}}{4\pi}\rho_{A}^{(0)}\right]^{2}},$$
(3.34)

$$B_{S}^{(I)}(\mu_{b}) = \frac{\left[1 + \frac{\alpha_{s}}{4\pi}\rho_{S,s}\right]B_{S,S}^{lat} + \frac{\alpha_{s}}{4\pi}\rho_{S,L}B_{S,L}^{lat} + \sum_{X=R,P,T}\frac{\alpha_{s}}{4\pi}\zeta_{S,X}B_{S,X}^{lat}}{\left[1 + \frac{\alpha_{s}}{4\pi}\rho_{P}^{(0)}\right]^{2}}.$$
(3.35)

A roman numeral, (I) in this case, as a superscript of B_B or B_S distinguishes the method to truncate the expansion. $B_{B,X}^{lat}$ and $B_{S,X}^{lat}$ are *B* parameters defined with the lattice operators as

$$B_{B,X}^{lat} = \frac{\langle \bar{B} | O_X | B \rangle}{\frac{8}{3} \langle \bar{B} | A_4^{(0)} | 0 \rangle \langle 0 | A_4^{(0)} | B \rangle}, \qquad (3.36)$$

$$B_{S,X}^{lat} = \frac{\langle \bar{B} | O_X | B \rangle}{\frac{5}{3} \langle \bar{B} | P^{(0)} | 0 \rangle \langle 0 | P^{(0)} | B \rangle},$$
(3.37)

which are directly measured in the numerical simulation from a ratio of correlation functions as we describe in the next section.

Alternatively, one may linearize the perturbative expansion as

$$B_{B}^{(\text{II})}(\mu_{b}) = \left[1 + \frac{\alpha_{s}}{4\pi}(\rho_{L,L} - 2\rho_{A}^{(0)})\right] B_{B,L}^{lat} + \sum_{X=S,R,N,M} \frac{\alpha_{s}}{4\pi} \zeta_{L,X} B_{B,X}^{lat}, \qquad (3.38)$$

$$B_{S}^{(\text{II})}(\mu_{b}) = \left[1 + \frac{\alpha_{s}}{4\pi}(\rho_{S,S} - 2\rho_{P}^{(0)})\right] B_{S,S}^{lat} + \frac{\alpha_{s}}{4\pi}\rho_{S,L}B_{S,L}^{lat} + \sum_{X=R,P,T}\frac{\alpha_{s}}{4\pi}\zeta_{S,X}B_{S,X}^{lat}.$$
(3.39)

Formally they are different from the method I by order α_s^2 , which is not known. We expect, however, that perturbative expansion behaves better for the method II, because the contributions from factorized diagrams to the four-quark operators are the same as those of the corresponding bilinear operators, so that the radiative corrections partly cancel in the combination $\rho_{L,L} - 2\rho_A^{(0)}$ or $\rho_{S,S} - 2\rho_P^{(0)}$.

combination $\rho_{L,L} - 2\rho_A^{(0)}$ or $\rho_{S,S} - 2\rho_P^{(0)}$. For each method I or II, we also consider the variation of replacing O_X and $J_{\Gamma}^{(0)}$ by O'_X and $J'_{\Gamma}^{(0)}$, respectively, as discussed above, and define the methods as I' and II', where $J'_{\Gamma}^{(0)}$ are defined similarly to Eq. (3.31). The difference of the method I' (II') from I (II) is of order $\alpha_s \Lambda_{\text{OCD}}/M$.

Since the level of accuracy of these four methods is equivalent in the naive order counting argument, they can be used to estimate possible systematic errors due to the truncation of expansions.

IV. LATTICE SIMULATIONS

A. Simulation sets

We have performed numerical simulations at four β values. For three of them (β =6.1, 5.9, and 5.7), which we call the simulation set *A*, the *O*(*a*)-improvement coefficient c_{SW} in the light quark action is determined using the one-loop expression $c_{SW} = (1/P^{3/4})[1+0.199\alpha_V(1/a)]$. The one-loop coefficient is calculated in [25–27], and we apply the tadpole improvement [53] with the plaquette expectation value to define the mean link variable. For the last simulation (β = 6.0), which we denote as the simulation set *B*, the nonperturbative value is used for c_{SW} [28]. Therefore, as far as the light quark sector is concerned, the discretization error is

Set		Α		В
β	6.1	5.9	5.7	6.0
Size	$24^3 \times 64$	$16^{3} \times 48$	$12^{3} \times 32$	$20^3 \times 48$
No. conf	518	419	420	655
c _{sw}	1.525	1.580	1.674	1.769
1/a(GeV)	2.29	1.64	1.08	1.82
к	0.13586	0.13630	0.13690	0.13260
	0.13642	0.13711	0.13760	0.13331
	0.13684	0.13769	0.13840	0.13384
	0.13716	0.13816	0.13920	0.13432
κ_{s1}	0.13635	0.13702	0.13800	0.13355
κ_{s2}	0.13609	0.13657	0.13707	0.13318
κ _c	0.13767	0.13901	0.14157	0.13531
(aM_0,n)	(7.0,2)	(10.0,2)	(12.0,2)	(10.0,2)
	(3.5,2)	(5.0,2)	(6.5,2)	(5.0,2)
	(2.1,2)	(3.0,2)	(4.5,2)	(3.0,2)
	(1.5,3)	(2.1,3)	(3.8,2)	(2.1,3)
	(0.9,4)	(1.3,3)	(3.0,2)	(1.3,3)
$[t_{1min}, t_{1max}]$	[8,26]	[6,17]	[4,13]	$[7,18]$ for $aM_0 = 10.0$
				$[9,18]$ for $aM_0 = 5.0$
				$[10,18]$ for $aM_0 = 3.0, 2.1, 1.3$
<i>u</i> ₀	0.8816	0.8734	0.86087	0.87603
$\alpha_V(\pi/a)$	0.149	0.164	0.188	0.159
$\alpha_V(2/a)$	0.172	0.193	0.229	0.186
$\alpha_V(1/a)$	0.229	0.270	0.355	0.256

TABLE I. Simulation parameters. For the simulation set A, the O(a)-improvement coefficient c_{SW} is determined at the tadpole-improved one-loop level. For the set B, the nonperturbatively tuned value [28] is used.

minimized in the set *B*, for which the leading error is of $O(a^2)$, while the effect of $O(\alpha_s^2 a)$ is remaining in the set *A*. For the quantities involving heavy quarks, however, both sets of simulations give the same order of accuracy, since the heavy quark action and operators are not improved at the same level.

Simulation parameters are summarized in Table I. The parameters for the simulation set *A* are almost the same as in our previous work for the leptonic decay constant [13], except that the number of statistical ensembles is increased in this work to obtain stable signals for three-point functions. The set *B* is our new simulation set, which is intended for comparison with our recent unquenched simulations [62,63], and its β value, β =6.0, is chosen so that the inverse lattice spacing becomes about 2 GeV. In this paper, we present only the quenched results leaving the unquenched calculations for future publications.

For both simulation sets, A and B, we take the standard plaquette gauge action, and the configuration generation and gauge fixing are made as in [13]. Four values of the light quark hopping parameter are chosen for each β as given in Table I. They correspond to the light quark mass m_q covering the range $m_s/2 < m_q < 2m_s$, where m_s denotes the physical strange quark mass. The hopping parameter corresponding to the strange quark mass is determined using the *K* or ϕ meson masses as input, and will be denoted as κ_{s1} and κ_{s2} respectively.

The heavy quark mass in our simulation ranges from $2m_b/3$ to $4m_b$. The smallest heavy quark mass in the lattice unit aM_0 is limited around unity due to the possibly large systematic error in the matching calculation as discussed in Sec. III. The limit in the heaviest side is set by the exponentially growing statistical error [50].

The lattice spacing *a* is determined through the string tension (for the set *A*) or the rho meson mass (for the set *B*). For the simulation set *A* it is confirmed that both determinations are in good agreement (3.5% variation depending on β) [10]. Therefore, in effect the lattice spacing is set using the rho meson mass for both data sets.

We use the simulation set *B* to obtain our central value and the other to investigate the systematic errors depending on the lattice spacing. The primary reason is that the discretization error is minimized by the nonperturbative O(a) improvement for the set *B*. The set *B* is also advantageous since we have larger statistics and hence the numerical results are more stable.

B. Correlation functions

The method to calculate two- and three-point functions mostly follows that of [18]. We put a local source at the origin of the lattice and solve for the light quark propagator. The heavy quark and antiquark propagators are obtained from the same local source by solving the evolution kernels (3.3) and (3.4), respectively. Three point functions are constructed as

$$C_X^{(3)}(t_1, t_2) = \sum_{\vec{x}_1} \sum_{\vec{x}_2} \langle 0 | \mathcal{T}[A_4^{S^{\dagger}}(t_1, \vec{x}_1) O_X(0, \vec{0}) A_4^{S^{\dagger}}(t_2, \vec{x}_2)] | 0 \rangle,$$

$$(4.1)$$

where O_X is one of the four-quark operators defined in Eqs. (3.15)–(3.21). We take $t_1 > 0$ and $t_2 < 0$ so that a \overline{B} meson propagates in the positive direction in time and a *B* meson propagates in the opposite direction. We also measure two point functions

$$C_{A}^{(2)}(t) = \sum_{\vec{x}} \langle 0 | \mathcal{T}[A_{4}^{S^{\dagger}}(t,\vec{x})A_{4}^{(0)}(0,\vec{0})] | 0 \rangle, \qquad (4.2)$$

$$C_{P}^{(2)}(t) = \sum_{\vec{x}} \langle 0 | \mathcal{T}[A_{4}^{S^{\dagger}}(t,\vec{x})P^{(0)}(0,\vec{0})] | 0 \rangle, \qquad (4.3)$$

for positive and negative values of t.

A smeared current A_4^S , defined as

$$A_{4}^{S}(t,\vec{x}) = \sum_{\vec{y}} \phi(\vec{y}) \vec{b}(t,\vec{x}+\vec{y}) \gamma_{4} \gamma_{5} q(t,\vec{x}), \qquad (4.4)$$

is used to enhance the overlap with the ground state *B* meson. We measure the smearing function $\phi(\vec{x})$ for each set of heavy and light quark masses with a limited number of gauge configurations before starting the main simulation.

We extract the lattice *B* parameters $B_{B,X}^{lat}$ (3.36) and $B_{S,X}^{lat}$ (3.37) from the following ratios

$$R_{B,X}(t_1,t_2) \equiv \frac{C_X^{(3)}(t_1,t_2)}{\frac{8}{3}C_A^{(2)}(t_1)C_A^{(2)}(t_2)} \xrightarrow{|t_i| \ge 1} B_{B,X}^{lat}, \quad (4.5)$$

$$R_{S,X}(t_1,t_2) = \frac{C_X^{(3)}(t_1,t_2)}{\frac{5}{3}C_P^{(2)}(t_1)C_P^{(2)}(t_2)} \stackrel{|t_i|^{\gg 1}}{\to} B_{S,X}^{lat},$$
(4.6)

for large enough $|t_i|$ (*i*=1,2).

C. Meson masses

In order to calculate the heavy-light meson masses precisely, we also calculate two-point functions with the smeared source and local sink,

$$C_{A}^{(2)LS}(t) = \sum_{\vec{x}} \langle 0 | \mathcal{T}[A_{4}^{(0)\dagger}(t,\vec{x})A_{4}^{S}(0,\vec{0})] | 0 \rangle, \quad (4.7)$$

$$C_{P}^{(2)LS}(t) = \sum_{\vec{x}} \langle 0 | \mathcal{T}[A_{4}^{(0)\dagger}(t,\vec{x})P^{S}(0,\vec{0})] | 0 \rangle,$$
(4.8)

for which the statistical signal is much better than those with the local source and smeared sink. The heavy-light meson mass is, then, obtained by adding the binding energy E_{bin}

measured from the two-point functions and bare quark mass aM_0 . Including one-loop corrections we use

$$aM_P = Z_m aM_0 + E_{\rm bin} - \delta m, \qquad (4.9)$$

where perturbative corrections Z_m and δm are given as

$$Z_m = 1 + \alpha_s B, \qquad (4.10)$$

$$\delta m = \alpha_s A, \qquad (4.11)$$

and A and B for each bare quark mass are given in Table I of [13].

V. SIMULATION RESULTS

A. Ratio of correlation functions

We first extract the *B* parameters defined on the lattice $B_{B,X}^{lat}$ and $B_{S,X}^{lat}$, which are obtained from the asymptotic behavior of the ratios $R_{B,X}(t_1,t_2)$ and $R_{S,X}(t_1,t_2)$ as Eqs. (4.5)–(4.6). In Figs. 1–4 (top and middle panels in each figure) we plot these ratios as a function of t_1 for some fixed values of t_2 . For illustration we show the operators giving leading contributions, i.e., $B_{B,L}^{lat}$ and $B_{S,S}^{lat}$, for the heavy quark mass closest to the physical *b* quark mass and the lightest quark mass (largest κ value). We obtain similar plots for other mass parameters, but the statistical signal becomes much noisier for larger heavy quark mass.

The range of $t(t_1 \text{ and } t_2)$ to be included in the fit of the ratios has to be chosen such that the effect of excited states is negligible. We identify the plateau seen in the plots of $R_{B,X}(t_1,t_2)$ and $R_{S,X}(t_1,t_2)$ as the region where the ground state contribution dominates. To be more conservative, we also check that the plateau is reached for the effective mass plot of two-point functions $C_A^{(2)}(t)$ and $C_A^{(2)LS}(t)$, which are calculated for the same smearing function as used in the calculation of three-point functions. The plots are shown in the bottom panel of Figs. 1–4.

In the fit of the ratios we take a range of t as wide as possible in order to avoid possible contamination from the statistical fluctuation [64]. The fit is done for a fixed value of $t_2=t_{1min}$ and changing t_1 in the range $[t_{1min},t_{1max}]$. The value of $[t_{1min},t_{1max}]$ is listed in Table I. In order to quantify the possible effect from excited state contamination, we also carried out a fit with larger values of t_{1min} (= t_2). Since the statistical error grows rapidly as t_{1min} is taken larger, the maximum change for t_{1min} is chosen to keep the statistical error smaller than 8–10 %. The effect for B_B is found to be 1% or less except for $\beta=6.1$ where it is at most 3%. For B_S it brings a 1.5–3 /% effect except for $\beta=5.7$ where it is negligible. The variations among different choices of the fit range are taken into account in the final results.

B. Chiral extrapolation

The results of $B_{B,X}^{lat}$ and $B_{S,X}^{lat}$ are insensitive to the light quark mass. An example is shown in Fig. 5, where the data at $\beta = 6.0$ are plotted as a function of $am_q \equiv \frac{1}{2}(1/\kappa - 1/\kappa_c)$. The *B* parameters for all relevant operators are plotted: X = L, *R*, *S*, *N*, and *M* for $B_{B,X}^{lat}$, and X = S, *L*, *R*, *P*, *T* for $B_{S,X}^{lat}$.

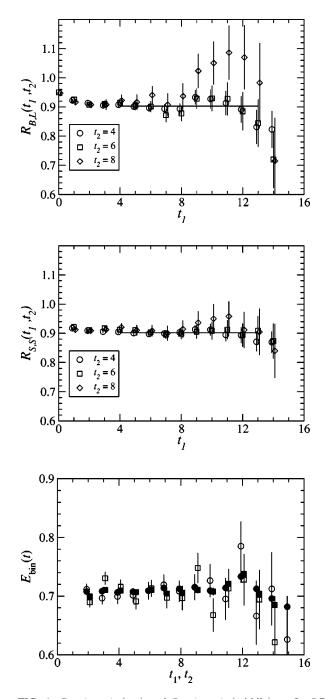


FIG. 1. $R_{B,L}(t_1,t_2)$ (top) and $R_{S,S}(t_1,t_2)$ (middle) at $\beta = 5.7$, $aM_0 = 3.8$, and $\kappa = 0.13920$. Horizontal line represents a fit with a range $t_1 = [4,13]$ for a fixed $t_2 = 4$. The bottom plot shows an effective mass for two point functions $C_A^{(2)}(t)$ (open symbols) and $C_A^{(2)LS}(t)$ (filled symbols). Circles and squares represent data points for positive and negative *t* respectively.

Each *B* parameter is normalized by its vacuum saturation approximation. We averaged the matrix elements with X = L and *R*, as they should be equal in the infinite number of statistics by parity symmetry. In later sections, the averaged matrix elements are denoted by X = LR.

We extrapolate these *B* parameters to the chiral limit of a light quark assuming a linear function in am_q . In most cases the chiral extrapolation changes the value of *B* parameters

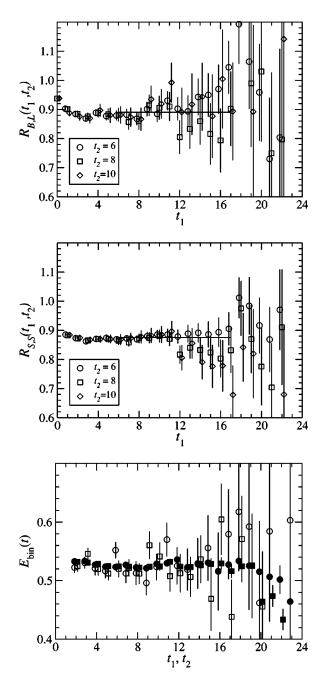


FIG. 2. Same as Fig. 1, but for $\beta = 5.9$, $aM_0 = 2.1$, and $\kappa = 0.13816$. Horizontal line represents a fit with a range $t_1 = [6,20]$ for a fixed $t_2 = 6$.

from the lightest measured data by about 1% or less. Therefore, the chiral extrapolation is extremely stable and the associated systematic error is negligible. To confirm this observation we also tried a quadratic extrapolation for some parameter sets, for which we find that the results are consistent with the linear extrapolation within the statistical error.

In chiral perturbation theory for heavy-light mesons, the logarithmic dependence such as $m_q \ln m_q$ is predicted for B_B [65,66]. In the quenched approximation the chiral limit is even divergent as $\ln m_q$. The more divergent term $\ln m_q$ has a factor $1-3g^2$ as its coefficient, and the $B^*B\pi$ coupling g is evaluated in the range 0.2–0.7 using $D^* \rightarrow D\pi$ decay [67],

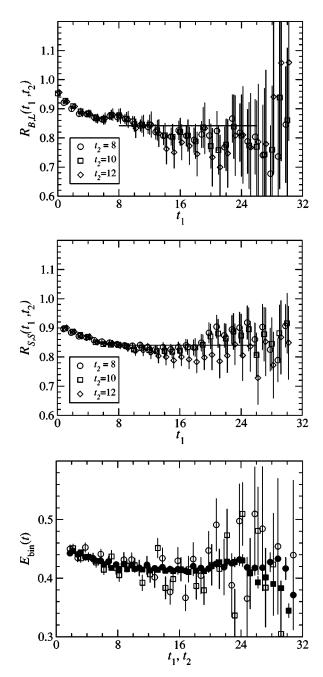


FIG. 3. Same as Fig. 1, but for $\beta = 6.1$, $aM_0 = 1.5$, and $\kappa = 0.13716$. Horizontal line represents a fit with a range $t_1 = [8,28]$ for a fixed $t_2 = 8$.

 D^* decay width [68], quark models [69], and quenched lattice calculations [70–72]. It means that this divergent logarithm is relatively unimportant because of its small coefficient $1-3g^2=0.2(7)$. It is, however, difficult to resolve such logarithmic dependences from the data taken in the range of our light quark masses. In this work, therefore, we do not further consider them, leaving the study of the chiral logarithm including the effect of unquenching for future publications.

Results of the linear extrapolation are summarized in Tables II–IX, where we list the values of $B_{B,X}^{lat}$ and $B_{S,X}^{lat}$ at each β and aM_0 . The value of κ corresponding to the physi-

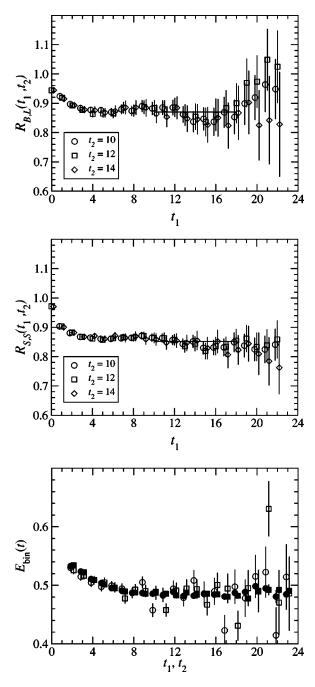


FIG. 4. Same as Fig. 1, but for $\beta = 6.0$, $aM_0 = 2.1$, and $\kappa = 0.13432$. Horizontal line represents a fit with a range $t_1 = [10,18]$ for a fixed $t_2 = 10$.

cal *u* or *d* quark mass, which we denote κ_{ud} , is very close to the critical value κ_c . The value of κ_s corresponding to the strange quark mass depends on the input quantity. We list the results at κ_{s1} , for which the *K* meson mass is used as input, and at κ_{s2} , for which ϕ meson mass is used.

C. $1/M_P$ dependence

The $1/M_P$ dependence of the lattice *B* parameters $B_{B,X}^{lat}$ ($B_{S,X}^{lat}$) is plotted in Fig. 6 (Fig. 7). The light quark is extrapolated to the chiral limit. Although the data at different β values are overlaid, they do not necessarily agree because

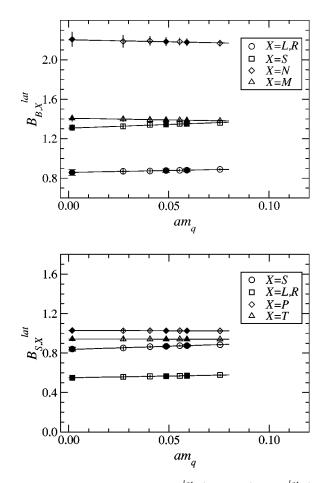


FIG. 5. Chiral extrapolation of $B_{B,X}^{lat}$ (top panel) and $B_{S,X}^{lat}$ (bottom panel) at $\beta = 6.0$ and $aM_0 = 2.1$. Data are normalized by their vacuum saturation approximation (VSA). It is $B_{B,L}^{(VSA)} = 1$, $B_{B,X}^{(VSA)} = -5/8$, $B_{B,N}^{(VSA)} = 1$, $B_{B,M}^{(VSA)} = -6$ for $B_{B,X}^{lat}$, and $B_{S,S}^{(VSA)} = 1$, $B_{S,L}^{(VSA)} = -8/5$, $B_{S,P}^{(VSA)} = -64/5$, $B_{S,T}^{(VSA)} = 288/5$ for $B_{S,X}^{lat}$. In VSA the correction of order 1/M is neglected.

the operators are not renormalized. Comparison with an adequate definition (the B parameter in the continuum renormalization scheme) will be discussed in detail in Sec. V F.

We find that the mass dependence is small for $B_{B,LR}^{lat}$, while it is significant for others. This behavior can be mostly understood using the vacuum saturation approximation (VSA) [18]. In VSA the matrix element in the numerator of the *B* parameter is generally decomposed into $|\langle 0|A_{\mu}|P \rangle|^2$ and $|\langle 0|P|P \rangle|^2$. For $B_{B,LR}^{lat}$, however, it is written by $|\langle 0|A_{\mu}|P \rangle|^2$ only and no $|\langle 0|P|P \rangle|^2$ term appears by definition, so that $B_{B,LR}^{(VSA)} = 1$ is independent of $1/M_P$. For others, the term $|\langle 0|P|P \rangle|^2$ gives a strong mass dependence proportional to $(M_P/M)^2 = (1 + \overline{\Lambda}/M)^2$, where $\overline{\Lambda}$ represents the binding energy produced by the light degrees of freedom. Comparison of the lattice data with VSA is made in Ref. [18].

D. Renormalized B parameters

The *B* parameters for the continuum operators are obtained from the lattice *B* parameters using Eq. (3.34) for B_B and Eq. (3.35) for B_S . We consider the truncation method I in this subsection. The results of other truncations are discussed in the next subsection.

In order to see the effect of 1/M corrections we consider the quantity

$$\Phi_{B_B}(\mu_b) \equiv \left(\frac{\alpha_s(M_P)}{\alpha_s(M_B)}\right)^{2/\beta_0} B_B(\mu_b)$$
(5.1)

as a function of $1/M_P$. The factor $(\alpha_s(M_P)/\alpha_s(M_B))^{2/\beta_0}$ is introduced to cancel the logarithmic dependence on M coming from the continuum one-loop integral, so that the heavy quark expansion in $1/M_P$ is explicit. Up to two-loop corrections $\Phi_{B_B}(\mu_b)$ is equivalent to $B_B(\mu_b)$ obtained with a replacement of M in $\rho_{L,L}$ (3.28) and in $\rho_A^{(0)}$ (3.13) by the physical b quark mass m_b , which can be confirmed by expanding

aM_0	12.0	6.5	4.5	3.8	3.0
$B_{B,LR}^{lat}$					
κ_{ud}	0.916(21)	0.906(17)	0.894(15)	0.889(14)	0.882(14)
κ_{s1}	0.931(13)	0.923(11)	0.915(09)	0.911(09)	0.905(09)
κ_{s2}	0.934(12)	0.927(09)	0.920(08)	0.916(08)	0.911(08)
$B_{B,S}^{lat}$					
κ_{ud}	-0.656(11)	-0.708(10)	-0.765(10)	-0.802(11)	-0.870(12)
κ_{s1}	-0.659(07)	-0.713(06)	-0.770(07)	-0.806(07)	-0.872(08)
κ_{s2}	-0.659(06)	-0.714(06)	-0.772(06)	-0.808(06)	-0.872(08)
$B_{B,N}^{lat}$					
κ_{ud}	1.220(36)	1.459(31)	1.707(32)	1.864(34)	2.144(40)
κ_{s1}	1.212(23)	1.444(20)	1.683(21)	1.831(23)	2.095(27)
κ_{s2}	1.210(20)	1.440(17)	1.676(19)	1.822(20)	2.081(24)
$B_{B,M}^{lat}$					
κ_{ud}	-6.44(11)	-6.87(10)	-7.30(09)	-7.58(10)	-8.08(10)
κ_{s1}	-6.44(07)	-6.87(06)	-7.31(06)	-7.58(07)	-8.06(07)
κ_{s2}	-6.44(07)	-6.87(06)	-7.31(06)	-7.58(06)	-8.06(07)

TABLE II. Numerical values for lattice *B* parameters $B_{B,X}^{lat}$ at $\beta = 5.7$.

aM_0	12.0	6.5	4.5	3.8	3.0
$B_{S,S}^{lat}$					
κ_{ud}	0.931(15)	0.909(11)	0.894(10)	0.887(10)	0.879(09)
κ_{s1}	0.941(10)	0.927(07)	0.916(07)	0.910(06)	0.904(06)
κ_{s2}	0.944(09)	0.931(07)	0.922(06)	0.917(06)	0.910(05)
$B_{S,LR}^{lat}$					
κ_{ud}	-1.301(31)	-1.163(23)	-1.044(19)	-0.982(18)	-0.891(17)
κ_{s1}	-1.330(19)	-1.200(14)	-1.088(12)	-1.028(12)	-0.938(11)
κ_{s2}	-1.338(17)	-1.209(13)	-1.099(11)	-1.040(10)	-0.951(10)
$B_{S,P}^{lat}$					
κ_{ud}	-12.59(18)	-12.56(15)	-12.52(14)	-12.51(13)	-12.51(12)
κ_{s1}	-12.66(12)	-12.68(10)	-12.69(09)	-12.69(09)	-12.70(08)
κ_{s2}	-12.68(10)	-12.71(09)	-12.73(08)	-12.74(08)	-12.76(08)
$B_{S,T}^{lat}$					
κ_{ud}	55.43(87)	54.09(67)	52.91(58)	52.31(55)	51.45(50)
κ_{s1}	55.79(57)	54.72(45)	53.77(39)	53.27(37)	52.50(35)
κ_{s2}	55.89(51)	54.90(40)	54.01(36)	53.53(34)	52.78(32)

TABLE III. Numerical values for lattice *B* parameters $B_{S,X}^{lat}$ at $\beta = 5.7$.

the factor $(\alpha_s(M_P)/\alpha_s(M_B))^{2/\beta_0}$ in $\alpha_s(M_P)$ explicitly. With the replacement the static limit $(1/M_P \rightarrow 0)$ of NRQCD simply becomes the conventional static approximation. Therefore, in the calculation of $\Phi_{B_B}(\mu_b)$ we explicitly set the physical *b* quark mass m_b in the matching coefficients (3.28) and (3.13). It should be also noted that at the physical *B* meson mass, namely $M_P = M_B$, our definition of $\Phi_{B_B}(\mu_b)$ exactly agrees with the definition (5.1).

Figure 8 (top panel) shows $\Phi_{B_B}(\mu_b)$ at $\beta = 6.0$. The light quark mass is extrapolated to the chiral limit, and the renormalization scale μ_b is set to m_b . In the one-loop matching (3.34) we use the renormalized coupling $\alpha_V(q^*)$ defined through the heavy quark potential [53]. The scale q^* represents the momentum region where the relevant one-loop integral dominates. Since it is not known, we use three typical values π/a , 2/a, and 1/a and consider their variation as an indication of systematic uncertainty from higher order perturbative corrections. We find that the variation among different coupling constants becomes substantial as one goes to the static limit, while it is relatively unimportant in the physical mass region $1/M_P \sim 0.2 \text{ GeV}^{-1}$. This is because the one-loop coefficients in the matching (3.34) grows toward the static limit. For the $1/M_P$ dependence of $\Phi_{B_B}(\mu_b)$ we observe a slight positive slope and curvature, but the large systematic uncertainty implies that the mass dependence is insignificant.

We obtain a similar plot for $\Phi_{B_s}(\mu_b)$ in Fig. 8 (bottom panel), which is an analog of $\Phi_{B_s}(\mu_b)$ but for $B_s(\mu_b)$. The

TABLE IV. Numerical values for lattice *B* parameters $B_{B,X}^{lat}$ at $\beta = 5.9$.

				,	
aM ₀	10.0	5.0	3.0	2.1	1.3
$B_{B,LR}^{lat}$					
κ_{ud}	0.977(61)	0.936(35)	0.904(25)	0.884(22)	0.848(22)
κ_{s1}	0.956(34)	0.931(19)	0.911(13)	0.897(12)	0.871(12)
κ_{s2}	0.952(30)	0.930(16)	0.913(11)	0.899(10)	0.877(11)
$B_{B,S}^{lat}$					
κ_{ud}	-0.669(32)	-0.718(19)	-0.800(16)	-0.904(17)	-1.148(25)
κ_{s1}	-0.650(17)	-0.715(10)	-0.805(09)	-0.911(10)	-1.150(17)
κ_{s2}	-0.646(15)	-0.714(09)	-0.806(08)	-0.912(09)	-1.150(15)
$B_{B,N}^{lat}$					
κ_{ud}	1.346(122)	1.595(74)	1.979(60)	2.453(67)	3.541(102)
κ_{s1}	1.288(070)	1.560(41)	1.935(35)	2.381(41)	3.395(066)
κ_{s2}	1.275(060)	1.552(35)	1.924(31)	2.364(37)	3.361(059)
$B_{B,M}^{lat}$					
κ_{ud}	-6.715(297)	-7.156(182)	-7.903(162)	-8.828(177)	-10.904(241)
κ_{s1}	-6.521(176)	-7.087(104)	-7.862(093)	-8.742(102)	-10.684(145)
κ_{s2}	-6.476(157)	-7.071(091)	-7.852(082)	-8.723(090)	-10.634(128)

aM_0	10.0	5.0	3.0	2.1	1.3
$B_{S,S}^{lat}$					
κ_{ud}	0.942(44)	0.907(23)	0.882(15)	0.868(13)	0.848(11)
κ_{s1}	0.923(24)	0.912(12)	0.899(08)	0.888(07)	0.873(06)
κ_{s2}	0.918(21)	0.913(11)	0.902(07)	0.893(06)	0.878(06)
$B_{S,LR}^{lat}$					
κ_{ud}	-1.376(85)	-1.184(45)	-0.999(30)	-0.850(25)	-0.627(22)
κ_{s1}	-1.357(48)	-1.188(24)	-1.018(16)	-0.875(15)	-0.662(14)
κ_{s2}	-1.353(42)	-1.188(21)	-1.022(14)	-0.880(13)	-0.670(12)
$B_{S,P}^{lat}$					
κ_{ud}	-13.24(55)	-13.08(31)	-13.10(24)	-13.20(22)	-13.33(22)
κ_{s1}	-12.90(31)	-13.02(17)	-13.10(13)	-13.17(12)	-13.27(12)
κ_{s2}	-12.82(27)	-13.01(15)	-13.10(12)	-13.17(11)	-13.25(10)
$B_{S,T}^{lat}$					
κ_{ud}	57.69(233)	55.84(126)	54.53(96)	53.71(89)	52.33(88)
κ_{s1}	56.36(138)	55.71(072)	54.75(55)	53.86(50)	52.36(49)
κ_{s2}	56.05(122)	55.68(063)	54.80(48)	53.90(43)	52.36(42)

TABLE V. Numerical values for lattice *B* parameters $B_{S,X}^{lat}$ at $\beta = 5.9$.

definition of $\Phi_{B_S}(\mu_b)$ with the renormalization group improvement as in Eq. (5.1) is more complicated, since the logarithmic dependence appears in more than one coefficients, so that we have to consider a mixing of operators. In this work, however, we avoid this problem by replacing the heavy quark mass in $\rho_{S,S}$ and $\rho_{S,L}$ by the physical value as we did for $\Phi_{B_R}(\mu_b)$.

For $B_S(\mu_b)$ the one-loop coefficients are relatively small and their dependence on the heavy quark mass is mild. Hence, we obtain a smaller variation due to different scale settings in the coupling constant.

E. Effect of truncation of expansions

As we discussed in Sec. III D there are several method to truncate the perturbative and 1/M expansions. We consider

the following four methods. In the methods I and I' the perturbative matching is truncated in the numerator and denominator separately as in Eqs. (3.34) and (3.35), while in the methods II and II' the denominator is linearized as Eqs. (3.38) and (3.39). In the primed methods the heavy quark field without the FWT rotation (3.7) is used for one-loop correction terms.

In Fig. 9 we plot $\Phi_{B_B}(\mu_b)$ (top panel) and $\Phi_{B_S}(\mu_b)$ (bottom panel) for four different truncation methods. As can be seen from the figure, the methods I and I' (or II and II') agree in the static limit, since their difference is only in the FWT rotation. On the other hand, the difference between the methods I and II (or I' and II') is smaller for lighter heavy quarks because the one-loop correction in the denominator $\rho_A^{(0)}$ becomes small.

TABLE VI. Numerical values for lattice *B* parameters $B_{B,X}^{lat}$ at $\beta = 6.1$.

aM_0	7.0	3.5	2.1	1.5	0.9
$\overline{B}_{B,LR}^{lat}$					
κ_{ud}	0.833(66)	0.846(32)	0.845(23)	0.834(22)	0.819(24)
κ_{s1}	0.892(37)	0.892(18)	0.882(12)	0.871(12)	0.857(13)
κ_{s2}	0.904(33)	0.901(16)	0.889(11)	0.878(10)	0.865(12)
$B_{B,S}^{lat}$					
κ_{ud}	-0.653(30)	-0.701(17)	-0.808(14)	-0.929(16)	-1.255(28)
κ_{s1}	-0.658(18)	-0.725(10)	-0.836(09)	-0.958(11)	-1.282(20)
κ_{s2}	-0.659(16)	-0.730(09)	-0.842(08)	-0.964(10)	-1.287(19)
$B_{B,N}^{lat}$					
κ_{ud}	1.227(112)	1.674(61)	2.179(55)	2.715(66)	4.130(115)
κ_{s1}	1.294(064)	1.689(37)	2.181(35)	2.700(44)	4.047(078)
κ_{s2}	1.307(057)	1.692(34)	2.181(33)	2.697(41)	4.031(073)
$B_{B,M}^{lat}$					
κ_{ud}	-7.125(338)	-7.690(180)	-8.545(143)	-9.490(155)	-12.046(230)
κ_{s1}	-6.857(220)	-7.575(112)	-8.452(089)	-9.389(099)	-11.877(156)
κ_{s2}	-6.804(204)	-7.552(102)	-8.433(082)	-9.369(092)	-11.843(146)

			_	,	
aM ₀	7.0	3.5	2.1	1.5	0.9
$B_{S,S}^{lat}$					
κ_{ud}	0.892(40)	0.843(20)	0.834(13)	0.831(12)	0.827(11)
κ_{s1}	0.907(24)	0.879(11)	0.869(7)	0.863(7)	0.855(7)
κ_{s2}	0.910(21)	0.886(10)	0.876(7)	0.870(6)	0.861(6)
$B_{S,LR}^{lat}$					
κ_{ud}	-1.138(92)	-1.016(41)	-0.870(26)	-0.741(22)	-0.536(19)
κ_{s1}	-1.229(52)	-1.080(23)	-0.916(15)	-0.784(13)	-0.571(12)
κ_{s2}	-1.247(46)	-1.094(21)	-0.925(14)	-0.792(12)	-0.578(12)
$B_{S,P}^{lat}$					
κ_{ud}	-13.09(54)	-13.27(26)	-13.31(19)	-13.32(18)	-13.35(17)
κ_{s1}	-13.01(35)	-13.28(17)	-13.31(12)	-13.31(11)	-13.31(11)
κ_{s2}	-12.99(33)	-13.28(15)	-13.31(11)	-13.31(10)	-13.31(10)
$B_{S,T}^{lat}$					
κ_{ud}	58.65(260)	56.91(124)	55.23(85)	53.90(76)	51.70(68)
κ_{s1}	57.32(171)	56.66(078)	55.11(53)	53.78(47)	51.65(42)
κ_{s2}	57.06(158)	56.61(072)	55.08(48)	53.76(43)	51.63(38)

TABLE VII. Numerical values for lattice *B* parameters $B_{S,X}^{lat}$ at $\beta = 6.1$.

We consider the variation among different truncations as an indication of systematic uncertainties from higher orders of perturbative and 1/M expansions. The error estimation is given in the next section.

F. Results at different lattice spacings

Since NRQCD is formulated by an expansion in 1/M and not a renormalizable field theory, it does not allow a continuum limit; instead it has to be considered as an effective theory valid in the region where $1/(aM_0)$ is small enough. The dependence of systematic errors on the lattice spacing *a* is not just a simple power series in *a*, but contains its inverse powers. Therefore, the question is how one can find a region of *a* where the discretization error is small while the errors scaling as $1/a^n$ (*n* is a positive integer) is under control. Although the order counting argument as discussed in [18,19] provides a rough estimate of errors, it is essential to confirm it using actual simulation data.

In Fig. 10 we plot $\Phi_{B_B}(\mu_b)$ (top panel) and $\Phi_{B_S}(\mu_b)$ (bottom panel) obtained with the truncation method I for four different lattice spacings. The largest (smallest) inverse lattice spacing is 2.3 GeV at β =6.1 (1.1 GeV at β =5.7). We find that around the physical *B* meson mass (1/*M*_B ~0.2 GeV⁻¹) the results agree within order 10% for $\Phi_{B_B}(\mu_b)$ or even better for $\Phi_{B_S}(\mu_b)$. The agreement becomes marginal toward the static limit especially for the nonperturbatively improved lattice (β =6.0), but it is not statistically significant.

TABLE VIII. Numerical values for lattice *B* parameters $B_{B,X}^{lat}$ at $\beta = 6.0$.

aM ₀	10.0	5.0	3.0	2.1	1.3
$B_{B,LR}^{lat}$					
κ_{ud}	0.820(53)	0.832(51)	0.868(39)	0.857(30)	0.858(25)
κ_{s1}	0.864(37)	0.869(29)	0.888(22)	0.877(17)	0.872(15)
κ_{s2}	0.874(34)	0.877(25)	0.892(18)	0.881(14)	0.875(13)
$B_{B,S}^{lat}$					
κ_{ud}	-0.574(28)	-0.649(27)	-0.738(23)	-0.820(20)	-1.011(22)
κ_{s1}	-0.601(21)	-0.673(17)	-0.757(14)	-0.840(12)	-1.029(14)
κ_{s2}	-0.607(19)	-0.678(15)	-0.761(12)	-0.845(11)	-1.033(13)
$B_{B,N}^{lat}$					
Kud	1.128(107)	1.376(97)	1.787(84)	2.207(75)	3.095(81)
κ_{s1}	1.148(073)	1.393(57)	1.785(48)	2.184(45)	3.023(53)
κ_{s2}	1.152(066)	1.397(49)	1.784(41)	2.178(39)	3.007(48)
$B_{B,M}^{lat}$					
κ_{ud}	-6.67(36)	-7.33(28)	-7.76(24)	-8.44(20)	-10.04(20)
κ_{s1}	-6.68(24)	-7.15(17)	-7.69(14)	-8.35(12)	-9.88(13)
κ_{s2}	-6.68(23)	-7.11(15)	-7.67(12)	-8.33(11)	-9.84(12)

aM ₀	10.0	5.0	3.0	2.1	1.3
$B_{S,S}^{lat}$					
κ_{ud}	0.829(40)	0.847(35)	0.854(26)	0.840(19)	0.830(14)
κ_{s1}	0.868(30)	0.881(22)	0.881(15)	0.869(11)	0.857(08)
κ_{s2}	0.877(28)	0.888(20)	0.887(13)	0.875(10)	0.863(07)
$B_{S,LR}^{lat}$					
κ_{ud}	-1.184(77)	-1.085(68)	-1.005(48)	-0.879(33)	-0.705(23)
c _{s1}	-1.249(53)	-1.138(39)	-1.034(27)	-0.907(19)	-0.726(14)
c_{s2}	-1.264(50)	-1.149(34)	-1.040(23)	-0.913(16)	-0.730(13)
$B_{S,P}^{lat}$					
ud	-12.87(58)	-13.17(47)	-13.13(37)	-13.17(28)	-13.32(22)
c _{s1}	-12.95(41)	-13.02(27)	-13.11(22)	-13.14(17)	-13.26(14)
ϵ_{s2}	-12.97(38)	-12.99(24)	-13.11(19)	-13.14(15)	-13.24(12)
$B_{S,T}^{lat}$					
κ_{ud}	57.82(276)	58.01(211)	55.59(161)	54.30(118)	52.93(88)
ϵ_{s1}	57.99(194)	56.99(126)	55.44(094)	54.21(072)	52.78(57)
κ_{s2}	58.02(180)	56.76(111)	55.41(082)	54.19(063)	52.74(51)

TABLE IX. Numerical values for lattice *B* parameters $B_{S,X}^{lat}$ at $\beta = 6.0$.

Results of physical $B_B(m_b)$ (top panel) and $B_S(m_b)$ (bottom panel) are plotted in Fig. 11 as a function of the lattice spacing, where the variation due to the different choice of fit range is added to the error bar at each β . The *a* dependence is a mixture of the discretization error scaling as a^m and the truncation error containing a form like $1/a^n$. In addition, the truncation of perturbative expansion gives a functional dependence like $1/\ln a$. It is, therefore, difficult to determine the shape of the *a* dependence, but the data imply that none of these errors is diverging in the region we measured.

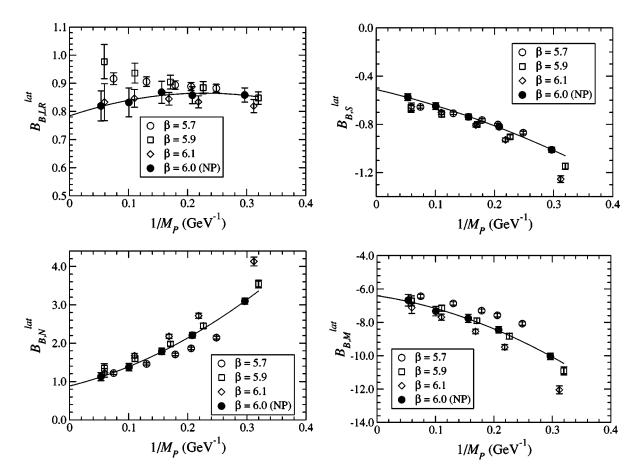


FIG. 6. $1/M_P$ dependence of the lattice B parameters $B_{B,X}$ (X = LR, S, N, and M). A quadratic fit is plotted for the data at $\beta = 6.0$.

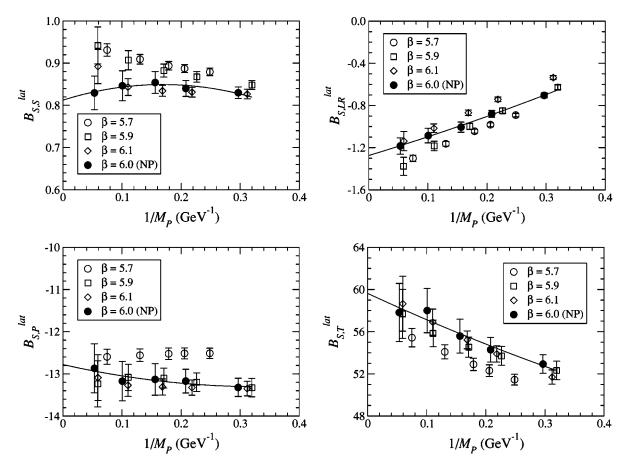


FIG. 7. $1/M_P$ dependence of the lattice B parameters $B_{S,X}$ (X=S, LR, P, and T). A quadratic fit is plotted for the data at $\beta = 6.0$.

VI. PHYSICS RESULTS

A. Analysis of systematic errors

As discussed in the previous section, we have performed the calculation of the *B* parameters with four different truncations of 1/M and α_s expansions. Furthermore, the calculations are made at four different lattice spacings. All of these calculations have different amount of various systematic errors, and thus they allow us to estimate the uncertainty in our final results. In this subsection we first list possible sources of systematic errors and estimate their size using a naive order counting. Then, their results are compared with the actual lattice data.

One of the possible systematic errors arises from the discretization of derivatives, which scales as a power of the lattice spacing *a*. Because our actions and operators are O(a)improved at the tree level, the leading error is of order a^2 and of order $\alpha_s a$. Since we are using an effective theory for heavy quark, the truncation of the 1/*M* expansion leads to a systematic error. For our choice of actions and operators the leading contribution is of order $1/M_b^2$. Again, since the matching of the 1/*M* terms is done at the tree level only, we also expect an error of order α_s/M_b . The perturbative matching of operators are truncated at the one-loop level, so that there is an uncertainty of order α_s^2 . In Table X we list their typical size at each β value using a naive order counting. Where the scale is needed we assume the typical spatial momentum inside a heavy-light meson to be $p \sim \Lambda_{\text{OCD}}$ ~300 MeV. For the strong coupling constant we use a typical value $\alpha_V(2/a)$ as listed in Table I.

The contribution of order p^2/M_b^2 is not investigated in this paper, as we just neglect the $1/M^2$ terms in the action and operators. In Table X we assign 2% as the corresponding uncertainty rather than a naive order counting 0.4%, taking the estimate from explicit lattice study in [18].

Since we have removed errors of $\alpha_s/(aM)^m (m \ge 0)$ by perturbative matching, the leading contribution which prevents us from the continuum extrapolation with the NRQCD action has the form $\alpha_s^2/(aM)$. Although its size in the naive order counting is smaller than the pure two-loop correction α_s^2 , we include it in our error analysis (thus in Table X), as it gives the leading contribution growing toward the continuum limit.

As mentioned in Sec. III D, the results from the different truncation methods (I, II, I', and II') are expected to differ from each other by $O(\alpha_s^2)$ or $O(\alpha_s p/M_b)$. We compare their results in Fig. 12 for B_B and in Fig. 13 for B_S . The results of the four truncation methods when $\alpha_s(2/a)$ is used in the one-loop matching are plotted. In these figures we also show the size of the systematic errors of order $O(\alpha_s^2)$ and $O(\alpha_s p/M_b)$ estimated with the naive order counting (first two lines of Table X added in quadrature). Although the statistical error of the data points makes the comparison somewhat ambiguous, we conclude that the naive order counting reasonably explains the scatter of the lattice data. The same

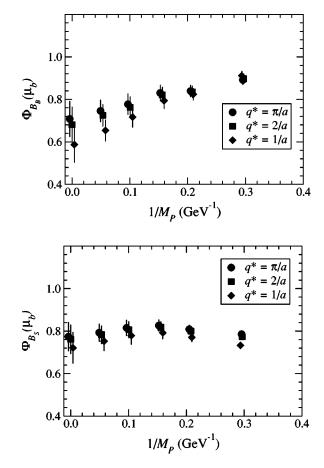


FIG. 8. $\Phi_{B_B}(\mu_b)$ (top panel) and $\Phi_{B_S}(\mu_b)$ (bottom panel) for $\mu_b = m_b$. Data show the result at $\beta = 6.0$ in the chiral limit of the light quark. The truncation method I is chosen as a demonstration. Different symbols correspond to different scales of the coupling constant in the perturbative matching, and data points are slightly shifted in the *x* direction for clarity. The data at the static limit $(1/M_P = 0)$ is obtained by an extrapolation in $1/M_P$ with a quadratic function.

conclusion is reached when we use different values of q^* in the perturbative matching.

An alternative way to estimate the $O(\alpha_s^2)$ error is to see the variation of results with $q^* = \pi/a$, 2/a, and 1/a. From Fig. 8, where the data at $\beta = 6.0$ are plotted, we find that the variation with the choice of scale in the coupling constant is consistent with our order counting (~3%) for the data points around the *B* meson mass. In the static limit, on the other hand, the one-loop coefficient is uncomfortably large, and the variation among the results with different q^* is much larger than our naive estimate.

Other sources of systematic errors to be tested are $O(a^2p^2)$, $O(ap\alpha_s)$, and $O(\alpha_s^2/(aM_b))$. Although it is difficult to disentangle various *a* dependent systematic errors solely from the data, our results are stable against the change of lattice spacing suggesting that the systematic error is well estimated by the naive order counting.

Finally we also investigated the systematic error from the contamination of excited states by changing the fit range for the ratio $R_{B,X}(t_1,t_2)$ and $R_{S,X}(t_1,t_2)$. We find that the effect is at most 3%. In particular, at $\beta = 6.0$ it is found to be 1%

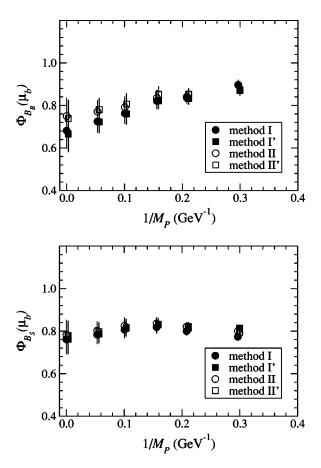


FIG. 9. $\Phi_{B_B}(\mu_b)$ (top panel) and $\Phi_{B_S}(\mu_b)$ (bottom panel) for $\mu_b = m_b$. Data show the result at $\beta = 6.0$ in the chiral limit for the light quark and renormalized with the coupling $\alpha_V(2/a)$. Different symbols correspond to different truncations of perturbative and heavy quark expansions. The data at the static limit $(1/M_P = 0)$ is obtained by an extrapolation in $1/M_P$ with a quadratic function.

for B_B and 3% for B_S . These variations are taken into account in the final results.

B. B parameter results

As we discussed above, the systematic errors estimated with the naive order counting actually describe the differences among different calculations. We, therefore, use the order counting argument to quote our estimate of systematic uncertainties.

We take the central values from the data at $\beta = 6.0$ (set *B*) with $q^* = 2/a$, and obtain the following results in the quenched approximation:

$$B_B(m_b) = 0.84(3)(5), \tag{6.1}$$

$$B_{B_a}(m_b) = 0.86(2)(5)(0), \tag{6.2}$$

$$B_S(m_b) = 0.82(2)(5), \tag{6.3}$$

$$B_{S}(m_b) = 0.85(1)(5)(^{+1}_{-0}), \tag{6.4}$$

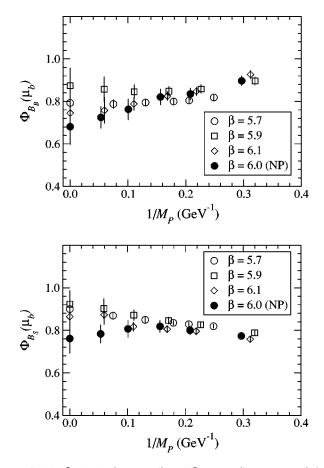


FIG. 10. $\Phi_{B_B}(\mu_b)$ (top panel) and $\Phi_{B_S}(\mu_b)$ (bottom panel) for $\mu_b = m_b$. Results at different lattice spacings are compared. Data show the results in the chiral limit for the light quark and renormalized with the coupling $\alpha_V(2/a)$. The truncation method I is chosen as a demonstration. The data at the static limit $(1/M_P=0)$ is obtained by an extrapolation in $1/M_P$ with a quadratic function.

where the first and second errors represent statistical and systematic ones respectively. In the systematic error the contamination from excited states is added in quadrature with other sources estimated by the order counting. The third error is from the uncertainty of m_s arising from the different input physical quantities, i.e., m_K or m_{ϕ} .

The corresponding renormalization scale independent B parameter is obtained from Eq. (2.6)

$$\hat{B}_B = 1.29(5)(8), \tag{6.5}$$

which may be compared with the previous calculations using the relativistic actions for heavy quarks, $1.38(11)\binom{+0}{-9}$ [31] and $1.40(5)\binom{+6}{-1}$ [32]. These two results are slightly higher than our result, although [31] is still consistent within the large error. A possible reason for the high values in the relativistic approach is in the extrapolation in the heavy quark mass from the charm quark mass region to the bottom. In fact, the combined analysis of the HQET and relativistic heavy quark, in which the interpolation in 1/M can be made, gives $1.34(6)\binom{+8}{-6}$ [36], i.e., closer to our result.

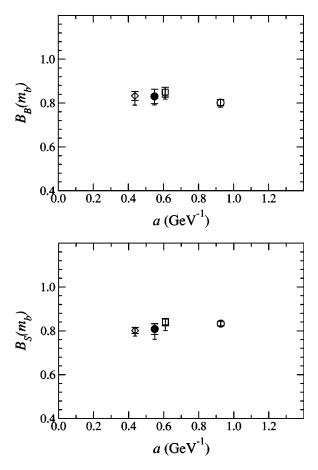


FIG. 11. Dependence of $B_B(m_b)$ (top panel) and $B_S(m_b)$ (bottom panel) on the lattice spacing *a*. Data show the results in the chiral limit for the light quark and renormalized with the coupling $\alpha_V(2/a)$. The truncation method I is chosen as a demonstration. The variation due to the different choice of fit range is added to the error bar at each β .

C. Applications

In this subsection we present a few examples of physics applications of our results. It should be noted, however, that our calculation is still in the quenched approximation and there is no rigorous estimate for the associated uncertainty. For the following applications we assume that the quenching effect is *negligible* for the *B* parameters as suggested by our preliminary calculations [38–40].

TABLE X. Estimate of systematic uncertainties by a naive dimensional counting at each β value.

β	5.7	5.9	6.1	6.0
$\overline{O(\alpha_s^2)}$	5%	4%	3%	3%
$O(\alpha_s p/M_b)$	1%	1%	1%	1%
$O(a^2p^2)$	8%	3%	2%	3%
$O(ap\alpha_s)$	6%	4%	2%	3%
$O(\alpha_s^2/(aM_b))$	1%	1%	1%	1%
$O(p^2/M_b^2)$		2 9	%	
Total (added in quadrature)	11%	7%	5%	6%

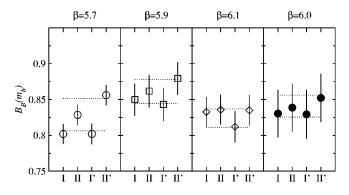


FIG. 12. Results for B_B at each β with four different truncation methods (see text). Comparison is made with the estimate using the naive order counting (a band given by the dotted lines).

For the *B* meson decay constant, on the other hand, the large effect of quenching has been found [4-6]. Furthermore, a large uncertainty due to the presence of chiral logarithm is suggested for f_B [6,73], while the effect is not too large for f_{B_s} . In the following analysis we therefore consider the quantities for which only f_{B_s} is needed, and use the recent world average of unquenched lattice calculations of $f_{B_s} = 230(30)$ MeV [4,6] when needed.

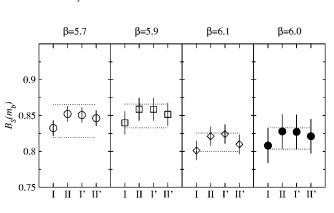
Assuming the three generation unitarity $|V_{ts}| \approx |V_{cb}|$, we obtain the mass difference in $B_s^0 - \overline{B}_s^0$ mixing using Eq. (2.1) as

$$\Delta M_s = 19.4(5.5) \text{ ps}^{-1}, \tag{6.6}$$

where the statistical and systematic errors in theoretical and experimental quantities are added in quadrature, but the final error is dominated by the uncertainty of f_{B_s} . The value is consistent with the current lower bound $\Delta M_s > 13.1 \text{ ps}^{-1}$ at a 95% C.L. [29]. Tevatron run II is expected to measure the mass difference very precisely in a few years.

The width difference in the B_s meson system could also be measured at Tevatron run II, if it is large enough. Using Eqs. (2.14) and (6.4), we obtain

 $\left(\frac{\Delta\Gamma}{\Gamma}\right)_{\rm p} = 0.106 \pm 0.020 \pm 0.028 \pm 0.037 \pm 0.024, \quad (6.7)$





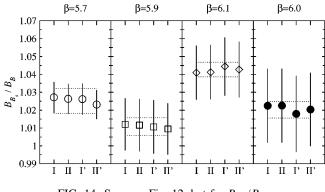


FIG. 14. Same as Fig. 12, but for B_{B_s}/B_B .

where the first through third errors are from $m_b = 4.8(3)$ GeV, $f_{B_s} = 230(30)$ MeV, and \mathcal{R} (or $\overline{m}_b(m_b) = 4.25(25)$ GeV and $\overline{m}_s(m_b) = 0.10(3)$ GeV), respectively. The last error comes from the uncertainty in the estimation of the 1/m correction, for which we assign 30%. The error from the *B* parameters is much smaller than the others listed above.

The uncertainty in the calculation of $(\Delta\Gamma/\Gamma)_{B_s}$ is still very large (~50% if added in quadrature). In order to improve it one has to calculate the 1/*m* corrections reliably, as it largely cancels the leading contribution from B_s as seen in Eq. (2.14). Currently, only an upper bound is obtained for this quantity experimentally. Our prediction is consistent with the bound $(\Delta\Gamma/\Gamma)_{B_s} < 0.31$ at a 95% C.L. [29].

VII. SU(3) BREAKING RATIO ξ

Since we expect that the bulk of systematic uncertainty in the calculation of f_B and B_B cancels in their SU(3) breaking ratio f_{B_s}/f_B and B_{B_s}/B_B , they could be useful to reduce the errors in the determination of $|V_{td}|$ through the relation (2.7).

In the lattice calculation, the deviation of their ratio from unity is the quantity to be calculated and the errors scale as $B_{B_s}/B_B - 1$ rather than B_{B_s}/B_B itself. In the present case, the naive estimate of SU(3) breaking is $O(m_K^2/\Lambda_{\chi}^2) \sim 25\%$, where Λ_{χ} is a scale of the chiral symmetry breaking ~ 1 GeV, and the order counting of uncertainties for the ratio are starting from this order.

As done in Sec. VI A we compare our order counting with data in Fig. 14. As we expected, the variation with different truncations is much smaller than the expected systematic errors (dotted line). The dependence on β is sizable, but not significant compared to the relatively large statistical error.

Our result is

$$\frac{B_{B_s}}{B_B} = 1.020(21) \binom{+15}{-16} \binom{+5}{-0}, \tag{7.1}$$

where the central value is taken from $\beta = 6.0$ (set *B*), and the errors are statistical, systematic and the uncertainty of m_s in the order given.

For the calculation of ξ (1.1) we have to combine B_{B_s}/B_B with f_{B_s}/f_B , which is called the indirect method. On the

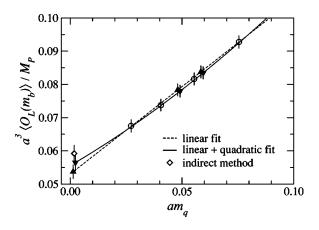


FIG. 15. Comparison of direct and indirect methods. The dashed line is a linear fit and the solid curve is obtained with a fit with linear and quadratic terms. An open diamond at the chiral limit is obtained through the indirect method.

other hand, it is also possible to directly obtain ξ from a ratio of $\langle O_{L_s} \rangle$ and $\langle O_{L_d} \rangle$ (direct method). It has been discussed that one may obtain rather large value of ξ if one uses the direct method [30,32]. Therefore, in the following we check if we could obtain consistent results from both methods using our data.

Figure 15 shows the chiral extrapolation of $\langle O_L \rangle$, as required in the direct method. The data are obtained at β = 6.0 (set *B*) for a heavy quark mass closest to the *b* quark mass. The dashed line is obtained by a linear fit to the data (open circles), while the solid curve represents a fit with a linear plus quadratic term in am_q . Although the data look consistent with the linear fit, the chiral limit with the quadratic fit is higher by about one standard deviation.

An open diamond at the chiral limit, on the other hand, is obtained through the indirect method, i.e., the decay constant and *B* parameter are separately extrapolated to the chiral limit with a linear fit. Although we have not presented a calculation of the decay constant in this paper, they are done on the same set of gauge configurations at $\beta = 6.0$ and the lattice axial current is renormalized as described in Sec. III B. The result is completely consistent with the quadratic fit in the direct method. It implies that in the direct method the chiral extrapolation is more difficult and needs enough statistics to control, since $\langle O_L \rangle$ is effectively the decay constant squared so that the finite am_q correction is amplified.⁸

VIII. CONCLUSIONS

In this work, we calculate the *B* meson *B* parameters on the lattice in the quenched approximation. The calculation is an extension of our previous works [18,20], in which B_B and B_S were calculated for the first time with the lattice NRQCD action.

In the present work we include a detailed study of systematic uncertainties. Using the lattice simulations at four different β values with the O(a)-improved actions, we find that the *B* parameters are essentially insensitive to the discretization error. We also investigate the systematic errors associated with the truncation of heavy quark and perturbative expansions, which are necessary in the effective theory approach such as NRQCD. By comparing four different truncations of these expansions, we are able to confirm that the naive order counting argument of the systematic errors could actually give a reasonable estimate.

In our final results for the *B* parameters the systematic error is ~6%, which is already smaller than that in the equivalent calculations of f_B (10–20%), owing to the fact that it is defined as a ratio to the vacuum saturation approximation. Further reduction of systematic errors, if it is necessary, requires higher order calculation of perturbation theory and the $O(a^2)$ improvement. Approaching to the continuum limit will not help to reduce the errors in the NRQCD approach.

For a precise extraction of the important CKM element $|V_{td}|$ through the SU(3) breaking ratio of the $B-\overline{B}$ mixing one needs ξ^2 . It is preferable to take the chiral limit separately for f_B and B_B , as they have milder light quark mass dependence. The SU(3) breaking ratio of B_B is obtained with accuracy of order a few percent, since the *B* parameter is extremely insensitive to the light quark mass and the large cancellation of systematic errors is expected.

The largest remaining uncertainty in our calculation is in the quenching approximation, though it is not explicitly discussed in the paper. We are currently performing an unquenched simulation with the same lattice action at similar lattice spacing, which will allow us to study the quenching effect directly.

ACKNOWLEDGMENTS

This work is supported by the Supercomputer Project No. 79 (FY2002) of High Energy Accelerator Research Organization (KEK), and also in part by the Grant-in-Aid of the Ministry of Education (Nos. 11640294, 12640253, 12740133, 13135204, 13640259, 13640260, 14046202, 14740173). N.Y. is supported by the JSPS.

- BABAR Collaboration, B. Aubert *et al.*, Phys. Rev. Lett. 87, 091801 (2001).
- [2] Belle Collaboration, K. Abe *et al.*, Phys. Rev. Lett. **87**, 091802 (2001).
- [3] A. Hocker, H. Lacker, S. Laplace, and F. L. Diberder,

hep-ph/0112295.

- [4] S. Ryan, at 19th International Symposium on Lattice Field Theory (Lattice 2001), Berlin, Germany, 2001, hep-lat/0111010.
- [5] A. S. Kronfeld, at 9th International Symposium on Heavy Fla-

⁸The similar discussion may be found in [32].

vor Physics, Pasadena, California, 2001, hep-ph/0111376.

- [6] N. Yamada, at 20th International Symposium on Lattice Field Theory (Lattice 2002), MIT, 2002, http://lnsmm.mit.edu/ lattice02/2002_06_26_plenary/Yamada.pdf.
- [7] B. A. Thacker and G. P. Lepage, Phys. Rev. D 43, 196 (1991).
- [8] G. P. Lepage, L. Magnea, C. Nakhleh, U. Magnea, and K. Hornbostel, Phys. Rev. D 46, 4052 (1992).
- [9] A. X. El-Khadra, A. S. Kronfeld, and P. B. Mackenzie, Phys. Rev. D 55, 3933 (1997).
- [10] JLQCD Collaboration, S. Aoki *et al.*, Phys. Rev. Lett. **80**, 5711 (1998).
- [11] A. X. El-Khadra, A. S. Kronfeld, P. B. Mackenzie, S. M. Ryan, and J. N. Simone, Phys. Rev. D 58, 014506 (1998).
- [12] C. W. Bernard et al., Phys. Rev. Lett. 81, 4812 (1998).
- [13] JLQCD Collaboration, K-I. Ishikawa *et al.*, Phys. Rev. D **61**, 074501 (2000).
- [14] S. Collins, C. T. Davies, J. Hein, G. P. Lepage, C. J. Morningstar, J. Shigemitsu, and J. H. Sloan, Phys. Rev. D 63, 034505 (2001).
- [15] UKQCD Collaboration, A. K. Ewing *et al.*, Phys. Rev. D 54, 3526 (1996).
- [16] J. Christensen, T. Draper, and C. McNeile, Phys. Rev. D 56, 6993 (1997).
- [17] V. Gimenez and J. Reyes, Nucl. Phys. B545, 576 (1999).
- [18] S. Hashimoto, K-I. Ishikawa, H. Matsufuru, T. Onogi, and N. Yamada, Phys. Rev. D 60, 094503 (1999).
- [19] S. Hashimoto, K-I. Ishikawa, T. Onogi, M. Sakamoto, N. Tsutsui, and N. Yamada, Phys. Rev. D 62, 114502 (2000).
- [20] S. Hashimoto, K-I. Ishikawa, T. Onogi, and N. Yamada, Phys. Rev. D 62, 034504 (2000).
- [21] M. Beneke, G. Buchalla, and I. Dunietz, Phys. Rev. D 54, 4419 (1996).
- [22] M. Beneke, G. Buchalla, C. Greub, A. Lenz, and U. Niersta, Phys. Lett. B 459, 631 (1999).
- [23] M. Beneke and A. Lenz, J. Phys. G 27, 1219 (2001).
- [24] B. Sheikholeslami and R. Wohlert, Nucl. Phys. B259, 572 (1985).
- [25] R. Wohlert, DESY 87/069.
- [26] S. Naik, Phys. Lett. B **311**, 230 (1993).
- [27] M. Lüscher and P. Weisz, Nucl. Phys. B479, 429 (1996).
- [28] M. Lüscher, S. Sint, R. Sommer, P. Weisz, and U. Wolff, Nucl. Phys. B491, 323 (1997).
- [29] Particle Data Group, K. Hagiwara *et al.*, Phys. Rev. D 66, 010001 (2002).
- [30] C. W. Bernard, T. Blum, and A. Soni, Phys. Rev. D 58, 014501 (1998).
- [31] D. Becirevic, D. Meloni, A. Retico, V. Gimenez, L. Giusti, V. Lubicz, and G. Martinelli, Nucl. Phys. B618, 241 (2001).
- [32] UKQCD Collaboration, L. Lellouch and C. J. Lin, Phys. Rev. D 64, 094501 (2001).
- [33] S. Hashimoto, Nucl. Phys. B (Proc. Suppl.) 83, 3 (2000).
- [34] C. W. Bernard, Nucl. Phys. B (Proc. Suppl.) 94, 159 (2001).
- [35] V. Gimenez and J. Reyes, Nucl. Phys. B (Proc. Suppl.) 94, 350 (2001).
- [36] D. Becirevic, V. Gimenez, G. Martinelli, M. Papinutto, and J. Reyes, J. High Energy Phys. 04, 025 (2002).
- [37] JLQCD Collaboration, N. Yamada *et al.*, Nucl. Phys. B (Proc. Suppl.) **94**, 379 (2001).

- [38] JLQCD Collaboration, S. Hashimoto and N. Yamada, hep-ph/0104080.
- [39] JLQCD Collaboration, N. Yamada and S. Hashimoto, hep-ph/0104136.
- [40] JLQCD Collaboration, N. Yamada *et al.*, Nucl. Phys. B (Proc. Suppl.) **106**, 397 (2002).
- [41] T. Inami and C. S. Lim, Prog. Theor. Phys. 65, 297 (1981); 65, 1772 (1981).
- [42] A. J. Buras, M. Jamin, and P. H. Weisz, Nucl. Phys. B347, 491 (1990).
- [43] G. Buchalla, A. J. Buras, and M. E. Lautenbacher, Rev. Mod. Phys. 68, 1125 (1996), and references therein.
- [44] C. S. Kim and A. D. Martin, Phys. Lett. B 225, 186 (1989).
- [45] E. Eichten and B. Hill, Phys. Lett. B 234, 511 (1990).
- [46] H. Georgi, Phys. Lett. B 240, 447 (1990).
- [47] B. Grinstein, Nucl. Phys. B339, 253 (1990).
- [48] W. E. Caswell and G. P. Lepage, Phys. Lett. 167B, 437 (1986).
- [49] G. T. Bodwin, E. Braaten, and G. P. Lepage, Phys. Rev. D 51, 1125 (1995); 55, 5853(E) (1997).
- [50] S. Hashimoto, Phys. Rev. D 50, 4639 (1994).
- [51] C. T. Davies and B. A. Thacker, Phys. Rev. D 45, 915 (1992).
- [52] C. J. Morningstar, Phys. Rev. D 48, 2265 (1993).
- [53] G. P. Lepage and P. B. Mackenzie, Phys. Rev. D 48, 2250 (1993).
- [54] K-I. Ishikawa, T. Onogi, and N. Yamada, Phys. Rev. D 60, 034501 (1999).
- [55] M. Golden and B. Hill, Phys. Lett. B 254, 225 (1991).
- [56] A. Borrelli and C. Pittori, Nucl. Phys. B385, 502 (1992).
- [57] C. T. Davies and B. A. Thacker, Phys. Rev. D 48, 1329 (1993).
- [58] C. J. Morningstar and J. Shigemitsu, Phys. Rev. D 57, 6741 (1998).
- [59] C. J. Morningstar and J. Shigemitsu, Phys. Rev. D 59, 094504 (1999).
- [60] J. M. Flynn, O. F. Hernandez, and B. R. Hill, Phys. Rev. D 43, 3709 (1991).
- [61] UKQCD Collaboration, M. Di Pierro and C. T. Sachrajda, Nucl. Phys. B534, 373 (1998).
- [62] JLQCD Collaboration, S. Aoki *et al.*, Nucl. Phys. B (Proc. Suppl.) 94, 233 (2001).
- [63] JLQCD Collaboration, S. Aoki *et al.*, Nucl. Phys. B (Proc. Suppl.) **106**, 224 (2002).
- [64] JLQCD Collaboration, S. Aoki *et al.*, Nucl. Phys. B (Proc. Suppl.) 47, 354 (1996).
- [65] M. J. Booth, Phys. Rev. D 51, 2338 (1995).
- [66] S. R. Sharpe and Y. Zhang, Phys. Rev. D 53, 5125 (1996).
- [67] I. W. Stewart, Nucl. Phys. **B529**, 62 (1998).
- [68] CLEO Collaboration, A. Anastassov *et al.*, Phys. Rev. D 65, 032003 (2002).
- [69] R. Casalbuoni, A. Deandrea, N. Di Bartolomeo, R. Gatto, F. Feruglio, and G. Nardulli, Phys. Rep. 281, 145 (1997).
- [70] UKQCD Collaboration, G. M. de Divitiis, L. Del Debbio, M. Di Pierro, J. M. Flynn, C. Michael, and J. Peisa, J. High Energy Phys. 10, 010 (1998).
- [71] JLQCD Collaboration, S. Aoki *et al.*, Phys. Rev. D 64, 114505 (2001).
- [72] A. Abada et al., Phys. Rev. D 66, 074504 (2002).
- [73] A. S. Kronfeld and S. M. Ryan, Phys. Lett. B 543, 59 (2002).